

BLOODNET

LIS Interface Web Service API Specification

Version: 3.3

18 November 2015







Version Control

Version Cor	Version Control		
Version	Revision Date:	Revision Description	
1.0	1 Jun 2012	Initial version.	
2.0	3 May 2013	Minor updates to format and included reference values in the Supporting Information section.	
2.1	2 April 2014	Minor updates to reference values, format and graphics. Updated Items List	
		 Receipted Issue Notes Service Update Real Time Inventory Levels Services Update Fate of Unit Services Update 	
		 Amendment to Entity Diagrams Amended diagrams Attributes removed Legend added Root Contract and Contract Displayed Attributes amended and redisplayed in alphabetical order. Addition to Enumerations – RhBloodGroupPhenotype 	
2.2	20 June 2014	Minor updates to reference wording values, format and graphics. Updated Items List Extended attribute remove mandatory elements Request Contract correct wording GetReceiptedIssueNotes Response Contract attributes mandatory elements removed ReceiptedIssueNoteLine UnitVolume correct wording Update ComponentID and ProductID mandatory wording	
3.0	22 May 2015	Major updates and additions to datasets, data elements, reference wording and numbering values, format and graphics.	
3.1	27 May 2015	Amendment to the ABOGroupPhenotype Enumeration (p.71).	
3.2	31 August 2015	Amendment to GetReceiptedIssueNote (Dispatch DateTime value) and Mandatory fields within service operations. Added Get Manufacturer Operation. Added TotalAvailableIssueNotes to the GetReceiptedIssueNotes operation. Removed errant single	

		space in name of ArrayOfDispenseLocation in the GetDispenseLocations Operation. Added ManufacturerID to ReceiptedIssueNoteLine operation. Also added a note relating to optimal processing of Issue Notes
3.3	18/11/2015	Amendment to Patient data structure, removed mandatory requirement for ABOBloodGroupPhenotype and RhBloodGroupPhenotype. Added note where BirthDate is unknown, use 1/1/1. Added GTIN to FacilityInventoryProducts on Real Time
		Inventory. Added GTIN to SupplierProduct on GetSupplierProducts.

Creative Commons



With the exception of any logos and registered trademarks, and where otherwise noted, all material presented in this document is licensed by the NBA under a Creative Commons Attribution 3.0Australia (http://creativecommons.org/licenses/by/3.0/au/) licence. In essence this licence allows you to copy, communicate and adapt the work, as long as you attribute the work to the National Blood Authority and abide by the other licence terms.

The details of the relevant licence conditions are available on the Creative Commons website (accessible using the links provided) as is the full legal code for the CC BY 3.0 AU licence (http://creativecommons.org/licenses/by/3.0/au/legalcode).

The content obtained from this document or derivative of this work must be attributed as the *National Blood Authority BloodNet LIS Interface Web Service API Specification Version 3.2.*

Contents

1	Intr	oduction	6
	1.1	Purpose of Document	6
	1.2	Scope	6
	1.3	Data Governance	6
2	Ove	rview of LIS Interface	7
	2.1	BloodNet/LIS Interactions	9
	2.2	LIS in Context of BloodNet Workflow	10
	2.3	Product / Component Exclusion	11
	2.4	Product/Component inclusion across more than one LIS	12
	2.5	Product/Component Not Registered in BloodNet	12
	2.6	Supplier Exclusion	12
	2.7	Releases, Upgrades and Support for Legacy Versions	12
	2.8	Exception Scenarios	13
	2.9	Communicating Processing Errors to LIS Administrators	15
	2.10	Time Zones	15
	2.11	Change Control for Service Definitions	15
	2.12	Handling of Product Codes and Lot Numbers	16
	2.13	Barcoding	18
3	Wel	b Service Definition	21
	3.1	Introduction	21
	3.2	Implementation	21
	3.3	Error Handling	21
	3.4	Credentials and Authentication	21
	3.5	Service Operations	22
4	Enu	merations	72
	4.1	ABOGroupPhenotype	72
	4.2	AcknowledgementAction	72
	4.3	AcknowledgementActionReason	72
	4.4	ConvertType	73
	4.5	RhBloodGroupPhenotype	73
	4.6	SexCode	73
	4.7	UnitFate	74

5	App	endicesendices	.75
	5.1	Appendix A: BloodNet Web Site	75
	5.2	Appendix B: Supporting Information	77
	5.3	Issue Note examples	84

1 Introduction

1.1 Purpose of Document

The purpose of this technical document is to describe the specifications for the BloodNet Laboratory Information System (LIS) interface. It is intended for use by software developers and LIS Administrators who are integrating with the BloodNet LIS API for exchanging information with BloodNet.

The document covers each of the elements required for the interface, and outlines the specifications for each of the data elements. Appendices to the document provide supporting information including references, glossary terms and example issue notes.

1.2 Scope

This document covers the technical specification of BloodNet-LIS interface. It includes the overview of the LIS Interface and web service contracts.

1.3 Data Governance

Each health service before implementing a BloodNet – LIS interface must ensure that they have addressed their legislative and policy obligations to enable the exchange of data through an interface. In particular, each service should refer to the Jurisdictional Blood Committee endorsed NBA Data and Information Governance Framework document which is available from http://www.blood.gov.au/data-governance.

2 Overview of LIS Interface

The BloodNet-LIS interface has 4 types of operation:

- 1. Download issued line item data from BloodNet to LISs for all units issued by the supplier and receipted in BloodNet to the relevant laboratory, which replaces the process of laboratory staff manually entering inventory into the LIS.
- 2. Upload real time Inventory Levels of blood components and blood products stored in a laboratory from the LIS to BloodNet to enable real time management of the national inventory, particularly in times of inventory shortage and to remove the requirement for manual data entry of this information into BloodNet.
- 3. Upload data from the LIS to BloodNet relating to the status of units contained in the laboratory inventory, specifically when a unit's disposition changes (e.g. dispensed, discarded, transferred to another laboratory or transfused etc.). This will inform supply planners and hospital staff in relation to the efficient operations of the national supply chain, and will replace the manual data entry processes currently undertaken by the majority of laboratories nationally into the Fate Module in BloodNet.
- 4. Download of Reference Data defined within BloodNet system.

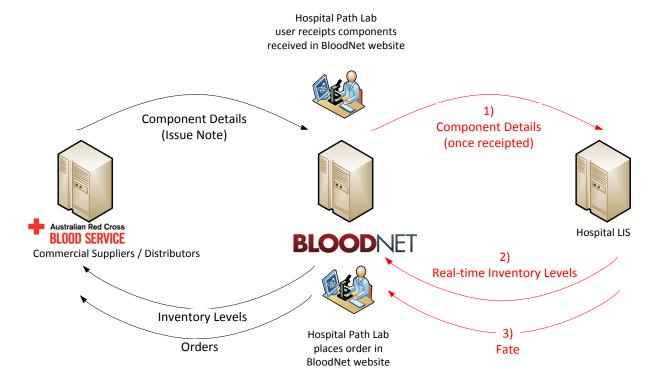


Figure 1 LIS Interactions in context of information flow between BloodNet/Blood Service, Commercial Suppliers-Distributors/LIS

The purpose of the LIS interface is as follows:

- 1. To automate, every 5 minutes or via user initiation, a previously manual process of entering received items from BloodNet into the LIS System, providing the following benefits:
 - Improved efficiency;
 - Provision of additional fields (such as phenotypes) in a machine readable format that
 can then be used in the LIS reducing entry times; and
 - o Prevention of data entry errors and hence improved accuracy.
- 2. To automate, every 15 minutes or via user initiation, a previously manual process of entering the **fate of received items from the LIS into BloodNet**, providing the following benefits:
 - Improved efficiency;
 - Prevention of data entry errors improving accuracy;
 - o Entry of additional fate types previously not supported (i.e. transfusions).
- 3. To automate, every 15 minutes, a previously manual process of entering **inventory stock levels into BloodNet** when placing a stock order, providing the following benefits:
 - Improved efficiency;
 - o Prevention of data entry errors improving accuracy;
 - Provision of real-time data to assist with national supply and demand planning, particularly in times of shortages or activation of the National Blood Supply Contingency Plan (NBSCP - http://www.blood.gov.au/nbscp); and
 - Pre-population of last known inventory levels from LIS when creating stock orders, minimising the amount of data entry a user needs to make when calculating their required stock.

2.1 BloodNet/LIS Interactions

The high level interactions between BloodNet and LIS are shown in the diagram below. The direction of the arrows indicates that the LIS invokes services in BloodNet.

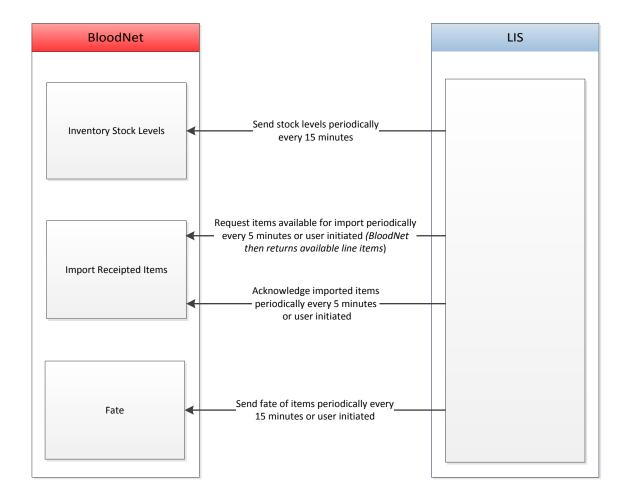


Figure 2 - BloodNet/LIS interactions

2.2 LIS in Context of BloodNet Workflow

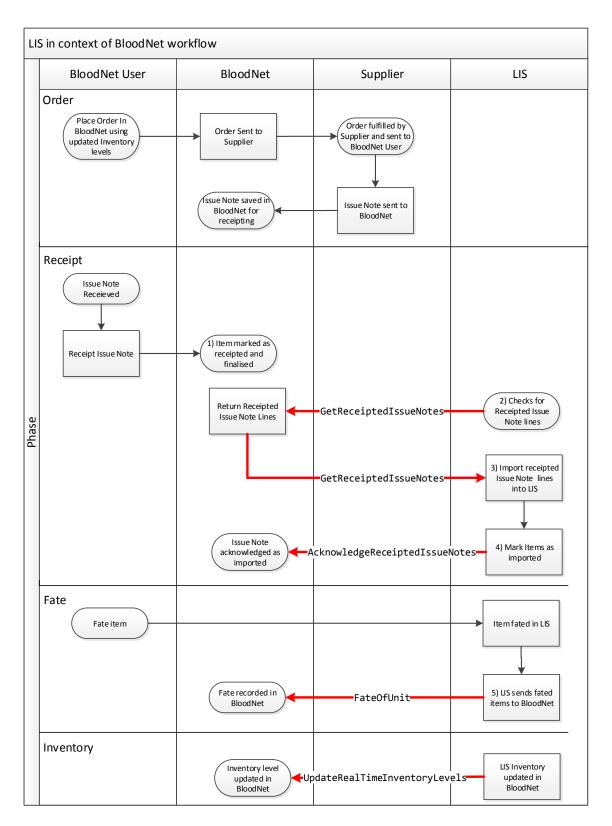


Figure 3 - LIS in context of BloodNet workflow

2.3 Product / Component Exclusion

Products and Components can be excluded from LIS systems through the BloodNet LIS Import Exclusions module. Adding a Product or Component to the Exclusion list will result in the LIS not accepting items containing that particular product or component. For example, inventory for a Facility may be managed via two separate systems — one for manufactured batch products (such as a pharmacy system) and another for fresh components (such as a Laboratory Information System).

In this situation it is possible to configure a LIS not to accept certain products or components. This in turn influences the treatment of the data that BloodNet provides for that LIS and also the data that is expected from that LIS.

If a certain product or component is excluded for a LIS:

- Any information containing that product or component is not sent to the LIS when requesting Receipted Issue Notes.
- Real time inventory levels for the product or component will not be provided from the LIS.
- Fate for the product or component will not be provided by the LIS.

Affected behaviour when invoking *Get Receipted Issue Notes* will be:

- Issue Note Line items for units of that type will be dropped when providing issue note information.
- Acknowledging issue notes will mark those units as acknowledged in BloodNet system.
- Issue notes that only have items that are excluded will not be returned and will be marked off as acknowledged in BloodNet system automatically.

Affected behaviour when invoking Real Time Inventory Levels will be:

- Real time inventory data for this type of unit will be obtained via another LIS if possible or will need to be provided manually via the existing processes by entering the information into a routine order.
- Real time inventory data for this type of unit will be ignored if provided via current LIS by invoking Real Time inventory Levels service.

Affected behaviour when invoking Fate of Unit will be:

• Fate of unit or status change of unit will be ignored if provided.

2.4 Product/Component inclusion across more than one LIS

BloodNet supports more than one LIS-like system for each facility to provide limited support for considerations mentioned above in 2.3 Product / Component Exclusion. As the functionality offered is limited, BloodNet only supports the same Product or Component in one LIS.

If a Facility has the same inventory composition in more than one LIS the Facility will be responsible for ensuring the data is brokered correctly before reaching BloodNet. In some situations this could be as simple as not passing data from one LIS and replicating the Issue Note data out to several LISs after performing Receipting in the brokering system. Other situations may require more complicated aggregation and fating rules.

When a Facility has a second LIS added the default configuration will be to exclude all product and components from that LIS. From here the products and components that should be available in that LIS would have to be excluded from the first LIS before being added to the second. The recommendation is to add the primary LIS to BloodNet first to limit the amount of reconfiguration needed.

2.5 Product/Component Not Registered in BloodNet

Products or Components not registered in BloodNet cannot be returned via the LIS in Fate of Unit or Real Time Inventory episodes. This will result in the generation of an error.

2.6 Supplier Exclusion

At present BloodNet contains product information from only one supplier. It is understood that a LIS may only have support for a single supplier.

In order to improve compatibility with LISs that cannot handle multiple suppliers a LIS/Facility can be configured to exclude suppliers via the BloodNet LIS Module.

2.7 Releases, Upgrades and Support for Legacy Versions

Any changes will be made to new versions of the data objects via a new endpoint. In specific cases supported older versions may be made available dependent on further discussions between the NBA and vendors. In all instances, vendors will be notified.

If the BloodNet Laboratory Information System Services are running in *Offline Mode* the core methods will continue to operate without error however non-core methods will return a *BloodNet Offline* exception.

Releases will be performed to minimise downtime where possible.

2.8 Exception Scenarios

There are several foreseeable exception scenarios. The key scenarios are:

- 1 Lack of internet connectivity between BloodNet and LIS.
- 2 Service unavailability from the LIS.
- 3. Service unavailability from BloodNet.
- 4. Backend server maintenance.
- 5. Releases of other BloodNet systems.

2.8.1 Scenario 1 - Lack of internet connectivity between BloodNet and LIS

This scenario covers any internet related fault beyond the control of the NBA or the network the LIS is on.

Under the conditions of Scenario 1 where there is no connectivity, no data transfer can occur between the LIS and BloodNet.

In this scenario, changes to the fate of a unit would not be communicated to BloodNet until connectivity was restored.

Issue Notes and Receipted Issue Notes (depending on where the failure occurs) will remain unacknowledged in BloodNet. It would be expected that the LIS would continue to support processes that are currently in place- specifically any receipting and quarantining. It is then critical that a LIS supports a process to acknowledge receipted issue notes without loading any data, or allowing that data past quarantine.

Real time inventory levels can tolerate a greater level of loss however if the connection between BloodNet and a LIS was to be unavailable for an extended period of time the inventory levels would have to be entered manually into routine orders as per the current non LIS-interfaced processes. To assist with identifying this issue, details about the last time inventory information was provided are provided on the routine order pages.

2.8.2 Scenario 2 – Service unavailability from LIS

This scenario covers situations where the LIS is completely unavailable, or where the Client is unable to properly perform processes relating to the interaction with the BloodNet Laboratory Information System Services.

When the LIS is completely unavailable it is expected that existing processes for handling downtime of the LIS are followed. Fate of units and inventory levels can be entered into the BloodNet facility web site if required. Once the LIS becomes available again and information is entered into the LIS it is understood that some duplicated information would be provided. BloodNet will endeavour to ensure the consistency of this data however the fate of some of the units may change.

As in Scenario 1 receipted issue notes will continue to queue in BloodNet. See Scenario 1 for more details of how this should be handled.

When the Client is unable to interact with the LIS, data should be provided in BloodNet web site. The information is not required to be re-transmitted to BloodNet once the Client is operational. If the Client is not capable of filtering out the data, BloodNet will endeavour to ensure the consistency of this data however the fate of some of the units may change.

2.8.3 Scenario 3 - Service unavailability from BloodNet

This scenario covers any unexpected, major infrastructure or software fault within the NBA.

The conditions that apply under Scenario 1 also apply to Scenario 3 with the additional requirement for real time inventory levels in the event of an extended outage.

Real time inventory levels can tolerate a greater level of loss however if the system was to be unavailable for an extended period of time the NBA would require the inventory levels to be provided via an alternate means such as a manual order in BloodNet. Regardless of whether inventory information is queued and provided at a later time it is expected that manual orders would include the inventory information where appropriate.

2.8.4 Scenario 4 - Backend server maintenance.

This is dealt with via durable messaging and the concept of Offline Services – see below for details.

2.8.5 Scenario 5 - Releases of other BloodNet systems.

This is dealt with via durable messaging and the concept of Offline Services – see below for details.

2.8.6 Offline Services

Core BloodNet Laboratory Information System Services will be designed around an offline service model. This allows for maintenance work on BloodNet to be performed with minimal effect on Clients.

Offline Capable Services (OCS) can be configured to run online or offline based on a configuration setting. When offline the OCS will return only information that can be determined outside of the core BloodNet system. Where the client expects information to be returned empty lists or results should be returned. Services that will be Offline Capable would generally be services that provide information from BloodNet to the Lab Clients. An example of an OCS is the *GetReceiptedIssueNotes* service. Upon calling this service an empty list of Issue Notes would be returned.

Durable Message Services would be any service where data was provided to BloodNet. Durable Message Services allow messages to be posted and queued for later processing. This provides both a method for high performance and timeout avoidance, and a way for data to be posted while BloodNet core components are offline without losing data or affecting the Lab Clients service.

Other Utility Services will not use OCS or Durable Messages and can be expected to fail with a BloodNetOffline exception if called while the site is offline.

Before any set of actions is to be performed where there is a dependency on services that are not offline capable the client should check whether the services are online or offline and only attempt the action if the services are online. BloodNet services will be taken offline based on maintenance Windows identified in any communication to BloodNet users. This, however, does not help automated systems and it is possible this change occurs half way through a client operation (consisting of several calls) and therefore there is still a need to appropriately handle BloodNetOffline exceptions in all calls.

2.9 Communicating Processing Errors to LIS Administrators

In the situation where an error occurs during the processing of an episode, the resulting error message is logged, allowing the LIS Administrator to use the "View Error Logs" functionality within the BloodNet LIS Module to determine the nature of, or reason for the error. A notification will be provided to the LIS Administrator advising of the error. This notification will be configurable, allowing the Administrator to turn notifications on or off as well as selecting the receipt method (SMS or Email).

2.10 Time Zones

BloodNet utilises the local time zone of the facility as specified during creation.

In order to produce consistent results any time value sent or received between the LIS and BloodNet will be in UTC.

Any data sourced outside BloodNet such as the ReceiptedIssueNote DespatchDateTime or ReceiptedIssueNoteLine ItemExpirationDate is not adjusted by BloodNet. This information is provided by the supplier in a format decided by the supplier.

2.11 Change Control for Service Definitions

Service definition changes will be limited to critical updates and after appropriate consultation has taken place.

Large changes will be implemented via versioned service contracts, messages, and endpoints.

2.12 Handling of Product Codes and Lot Numbers

Product codes and lot numbers are vitally important to identification of the correct unit when performing an operation in both the Receipted Issue Notes and the Fate of Unit service operations. Frequently this information is represented by one or more barcodes and/or written on a product.

There are inherent complications in this data due to several factors including, but not limited to:

- Data being stored in two or more different formats such as text on the product, a barcode or barcodes on the product, and information presented on the Issue Note.
- Different information presented in each of the above places.
- Differing barcode standards between products.
- Limited handling of information encoded in a barcode in the different applications (including BloodNet).
- Differing scanner configurations.
- Different product codes on Issue Notes than provided on the product package.
- Not knowing which barcode represents which field.
- Scanning the wrong barcode into a field.
- Different product configuration in each LIS.
- Information that is not relevant in the form of text or barcode in the product.
- Changes to any of this data in the future and the impact it has on the system.
- Differing interpretations of the data presented.
- Different product codes used by the manufacturer for the same product.

The section *Example Product Packaging and Codes* provides some examples of the differing data that could be encountered.

The information provided to BloodNet in Issue Notes is defined by the supplier. The supplier provides their own product codes and determines the lot number provided by the manufacturer unless they are also the manufacturer in which case they must provide both the product code and lot number.

Following are some examples of the data included in the lot number:

- Components have the "d" removed from the beginning and end of the donation/lot number.
- CSL products usually do not have the "C" removed from the beginning and end of the donation/lot number.
- There are some indications of a product codes being built into the barcode used on CSL products (the first 6 numbers) with the rest being the actual lot number.
- The barcoded lot number of certain products scans with a ONNNNN while the textual lot number is FNNNNNN the issue note uses the text version.
- The Blood Service also define an additional level of encoding on top of their product codes for components – specifically they include a 0 as the start sequence and 3b as the stop sequence of their Codabar barcodes.
- The Blood Service product code for Octagam 5g/100ml is 84004, the manufacturer's code is OC2000 and the GTIN is 09006477840034.

As these codes are typically determined by the manufacturer or supplier there are several things that need to be considered. BloodNet may have different supplier codes for the same product but should manage the set of lot numbers for the same product from different suppliers. As product codes and lot numbers on product packaging are determined by the manufacturer, any recognised barcode format could be used. A Barcode could contain a string of numeric or alphanumeric characters.

BloodNet approaches this in several ways.

The Lot Number or Donation Number provided by the Supplier on the Issue Note is left in its original data format, no start and stop codes are removed and the data is provided as is. BloodNet will also provide a Derived Lot Number which will be the original Lot Number processed through an appropriate algorithm to extract the data based on the product's configuration.

For example CSL products use Codabar – the start and stop codes, as defined in the Codabar standard will be removed. For products with a GS1 or similar code, the Lot Number will be extracted where the application identifier 10 can be clearly determined (it starts with a 10 or; any other fixed length application identifiers once removed leave an application identifier of 10, followed by some character sequence). When a parse rule fails for the Issue Note Line, the flag "Derived Lot Number Parse Error" is set to true and the Derived Lot Number field is not set. If the data in the issue note is parsed without requiring any modification, the Derived Lot Number and the Lot Number fields will have the same data and the flag "Derived Lot Number Parse Error" will be set to false.

2.13 Barcoding

The barcode symbology used on blood and blood products funded under the <u>National Blood</u>
<u>Arrangements</u> are changing (http://www.blood.gov.au/barcoding). To ensure compatibility with these impending changes BloodNet will pass a Barcode field with each Issue Note Line which is intended to record the entire "primary" barcode for an item.

The National Blood Authority on behalf of all Australian governments will in all current and future procurements for blood and blood products funded under the National Blood Arrangements, require suppliers and distributors to implement global barcode standards in relation to funded products.

Australia will move to the globally recognised standards of:

- <u>ISBT128 DataMatrix</u> for all fresh blood products (Red Cells, Platelets, Clinical Fresh Frozen Plasma, Cryoprecipitate, Cryo-depleted Plasma and Serum Eye Drops).
- GS1 DataMatrix for all plasma, recombinant and diagnostic products.

The adoption of these standards aims to:

- 1. Enhance safety and supply security;
- 2. Improve inventory management and financial sustainability;
- 3. Increase efficiencies; and
- 4. Facilitate global compliance and benchmarking.

To enable health providers, laboratory information system providers and suppliers/distributors to update their systems and processes, transition labels will be used during the implementation period. During this time, units will be issued by the supplier which contain barcodes in the current symbology (such as Codabar), as well as barcodes in the new symbology. At the conclusion of the implementation period, the transition labelling will cease and units will only contain the new (i.e. ISBT128 or GS1) barcodes, meeting the National Blood Authority <u>Barcoding Specification</u>.

In implementing these barcode standards, suppliers and distributors must ensure that:

- 1) Both the unit and all levels of packaging (such as the unit/vial, pack, carton etc.) have the barcode applied in accordance with the relevant standard with the exception of the reusable cardboard shippers used by the Blood Service.
- 2) All data elements relating to the specific characteristics of a unit that may be required to be entered into a health provider's systems are provided in the barcode. However, there is no need for the recipient details of a unit (where the unit has been supplied from the supplier or distributor on a named patient basis) to be provided in a barcode.
- 3) All units are able to be uniquely identifiable globally, which shall be achieved through the DIN for ISBT 128 DataMatrix and through product serialisation for GS1 DataMatrix.

- 4) All products with different characteristics shall be assigned different product codes (for example, irradiated red cells must have a different product code than non-irradiated red cells).
- 5) For products labelled using ISBT 128, all relevant information is included in the National Blood Authority's National Blood Product Catalogue.
- 6) For products labelled using GS1 DataMatrix, all relevant information except pricing is included in the National E-Health Transition Authority's National Product Catalogue.
- 7) For products labelled using ISBT 128 DataMatrix, the data elements are to be those nominated by the National Blood Authority, noting that these may change over time.
- 8) For products labelled using GS1 DataMatrix or another GS1 barcode symbology for higher levels of packaging, the following minimum data elements must be contained in the DataMatrix, noting that suppliers may choose to include additional elements:
 - a) GTIN Global Trade Item Number (GTIN)
 - b) AI (10) Batch / Lot Number
 - c) AI (17) Expiry Date
 - d) AI (21) Serial Number
- 9) In addition to specific requirements for 'Human Readable Interpretation' requirements where the data contained in the barcode is reproduced for users above or below the code, all relevant information must also be included in a form that would enable a user to interpret the data without any knowledge of the relevant barcode standard (for example, Lot# ABC123).
- 10) Implementation of these standards is conducted in accordance with relevant Therapeutic Goods Administration regulatory requirements.

BloodNet will also include its known product barcode configuration via the *GetSupplierProducts* service operation within Utility services. This allows for a better understanding of the methods we are using for parsing the Lot Number for any product type. This can also be used with the *GetCandidateProducts* service operation for Lot Number service operation to diagnostically identify a Product within BloodNet. These service operations do not operate on Components.

Any calls sending data to BloodNet should provide a lot number without start and stop codes based on the human readable version of the barcode. BloodNet may perform some cleansing on the value in order to find an appropriate match. For example a product may have a printed lot number starting with an *F* but the scanned lot number starts with a *O*.

BloodNet deals with different product codes per supplier by using BloodNet Product ID's as the key in all calls throughout the system. As long as a LIS returns the appropriate BloodNet Product ID, batch searches can be performed across products from all suppliers.

Any calls back that fail to find a match will be indicated in the error log within BloodNet Website LIS Module. The messaging system will also be used for keeping these failed requests for diagnostics or retransmission if required. A LIS can also re-fate the same unit with changed barcodes if necessary but BloodNet does not provide a system to determine which units failed to get identified in a fate episode programmatically.

3 Web Service Definition

3.1 Introduction

This section details the Web Service API for BloodNet-LIS interfaces. This interface is used by the client application and windows service to communicate with BloodNet.

3.2 Implementation

The BloodNet Laboratory Information System web services are based upon SOAP.

3.3 Error Handling

Web service errors that will be reported and returned to the caller include:

- Insufficient permissions or invalid client (LIS).
- Data format errors.
- Channel failures.

Examples of errors that will not be reported include:

- Data for Facilities not managed by the LIS according to BloodNet.
- Products not supported by BloodNet.

Hiding errors that are not important to the client allows greater scope for changing the internals of the solution without breaking clients.

3.4 Credentials and Authentication

The credentials provided will be specific to a LIS installation thereby allowing a LIS to support several laboratories (e.g. hospitals) or a single laboratory, based upon the configuration of the LIS.

Authentication is required for all the service operations and username/password should be included in the SOAP header.

All service operations require a request object and return a response object. This approach helps with standardising required request/response values.

3.5 Service Operations

This section describes the key data structures used in the BloodNet Laboratory Information System Web Service.

The data structures are based on a Request and Response model where each service operation accepts a request object and returns a fault or response object. The request and response messages are designed as Data Transfer Objects (DTO's) and fulfil very specific requirements for each service operation. This approach takes some of the coordination requirements from the LIS and reduces the complexity of troubleshooting across process boundaries but does require more complex data transformations.

There are 4 Service Operations defined for the LIS:

- 1. Getting Receipted Issue Notes.
- 2. Providing Real Time Inventory Levels.
- 3. Providing the Fate of Units.
- 4. Providing reference data via Utility Service.

To ensure the integrity of the data collected by the NBA, service 1 (*Getting* Receipted Issue Notes) will only be enabled by the NBA for those laboratories that are fully populating and implementing services 2 (*Providing* Real Time Inventory Levels) and 3 (*Providing* the Fate of Units).

3.5.1 Get Receipted Issue Notes

Process Rules

The Get Receipted Issue Notes service provides the ability to get the individual unit details from newly receipted issue notes once the units have been receipted in BloodNet. The following are process rules this service operation follows:

- This service operation has a maximum number of 100 issue notes to send out in a single call to limit the resource demands of the call on both the LIS and BloodNet infrastructure.
- A call to this service operation will return all unacknowledged issue notes including the full unit details for each unit (the unit must have a Receive Quantity greater than zero) on the issue note to the LIS.
- If an Issue Note has been acknowledged however one of its unit's Received Quantity increased within in BloodNet system, then this Issue Note will be returned to LIS in next service operation call.
- Following the receipt of issue notes via this service operation the client should make a second
 call to Acknowledge Receipted Issue Notes service to acknowledge receipt of these items.
 Failure to call the acknowledge service operation will result in the same items being returned in
 the next call to get unacknowledged items.
- If a Facility is managed by several LISs the acknowledgement only applies to that LIS. Issue notes that have been acknowledged by one LIS will not be picked up by another.
- This method must not be called more frequently than once every five minutes unless there is an expectation that there is a backlog that needs to be cleared and such an approach has been approved by BloodNet Support.

If an issue note need to be re-posted to the LIS (to enable testing, following an outage or roll-back etc.) operations are available from the BloodNet website that enable a BloodNet Facility Administrator (i.e. a Senior Scientist from the affected laboratory) to manually reset an issue note to unacknowledged. This means that the issue note will be provided again in the next call from the LIS. Using this process, it is not possible to select individual units on an issue note to resend. All items on the issue note must be resent.

Those responsible for configuring and maintaining a LIS that interfaces into BloodNet using this service must ensure that the units whose details are passed through this service are held in a receipting area electronically in the LIS until the normal group checks and other validation steps have been completed and recorded in the LIS.

Service Operation

GetReceiptedIssueNotesResponse GetReceiptedIssueNotes (GetReceiptedIssueNotesRequest)

Request Contract

The Get Receipted Issue Notes method takes an optional Facility ID. The Facility ID can be used to pull down a specific facility's issue notes if the user knows that there are receipted items to pull down. This also assists in reducing the number of duplicates pulled down by excessive user triggered events.



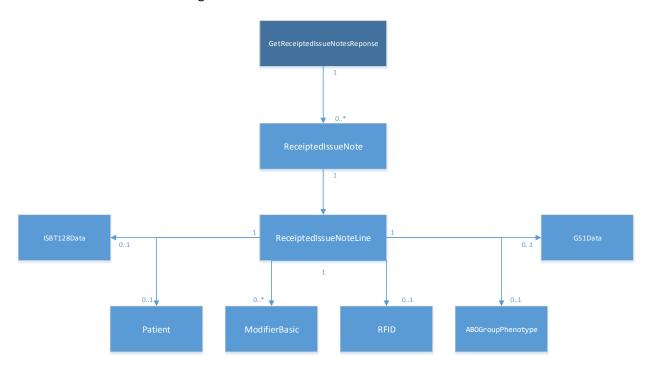
GetReceiptedIssueNotesRequest

Name	Definition	Constraint
FacilityID	xs:int	Greater than 0
	The Unique Identifier within the BloodNet system for the Facility, specifically a number	
	representing a facility defined within BloodNet.	

Response Contract

The response contains one or many (maximum 100 per service operation call) Receipted Issue Notes and each of which has one or many Receipted Issue Note Lines.

Note: While this call will return as many as 100 issue notes under optimal circumstances it may be necessary to reduce this number for performance reasons. The TotalAvailableIssueNotes value returned as part of the response should be used to determine if there are more issue notes available than could be returned in a single call.



Get Receipted Issue Notes Response

Name	Definition	Constraint
ReceiptedIssueNotes	tns:ArrayOfReceiptedIssueNotes	
Total Available Issue Notes	xs:int This is the count of Receipted issue notes that currently have unacknowledged lines.	Mandatory

Receipted Issue Note

Name	Definition	Constraint
AHPReference	xs:string	X(50)
	A user defined code that is included on the order and the issue note.	
	This field allows for a user entered textual string to be included in the	
	order.	
Comments	xs:string	
	The supplier line issue note comments. Comments are used to provide	
	information about individual lines or the entire Issue Note to the	
	Facility.	
DispatchDateTime	xs:dateTime	
	It is the value from the dispatch date and time of this issue note. Stored	
	in the database as an offset, but not converted to UTC.	
FacilityID	xs:int	Integers above 0
	The Unique Identifier within the BloodNet system for the Facility	
	specifically a number representing a facility defined within BloodNet.	
HealthProviderCode	xs:string	X(50)
	The AHP Code for a Facility (Hospital). If a hospital has several AHP	
	codes for different sections then the AHP value that was provided when	
	the Facility was created in BloodNet.	
IssueNoteID	xs:int	Mandatory
	The identifier assigned to the Issue Note in BloodNet.	Integers above 0
OrderNumber	xs:string	X(30)
	It reflects the identifier of the order that the customer placed with the	
	supplier or distributer. In the case of BloodNet orders it will be the	
	BloodNet Order ID. Where a valid BloodNet Order ID cannot be found	
	and the order did originate from BloodNet the value will be null or a	
	string such as: not BloodNet.	
OrderSourceSystem	xs:string	X(10)
	A string representing the system an order was placed through	
ReceiptedIssueNoteLines	tns:ArrayOfReceiptedIssueNoteLine	Receipted issue
	An array of ReceiptedIssueNoteLine types. Zero or many receipted issue	notes lines may
	note line can be attached to one issue note.	exist for a
		receipted issue
		note.
SupplierID	xs:int	Mandatory
	The BloodNet Supplier ID for the supplier that provided this Issue Note.	Integers above 0
SupplierIssueNoteID	xs:long	Integers above 0
	A unique identifier for the Issue Note as supplied by the supplier.	
Ward	xs:string	X(200)
	Chief/Supervising Scientist in charge of Transfusion. For example:	
	SCIENTIST IN CHARGE (000001)	
	SCIENTIST-IN-CHARGE (000001)	

ReceiptedIssueNoteLine

Name	Definition	Constraint
ABOGroupPhenotype	tns:ABOGroupPhenotype	
	The ABO Blood Group, See the ABOGroupPhenotype enumeration.	
AcknowledgedReceivedQuantity	xs:int	Mandatory
	The amount of units that match Issue Note Line that have already	
	been acknowledged.	
DefectReason	xs:int	
Defectivedson	The defect reason id chosen by the user receipting the item into	
	BloodNet. It can be obtained by the GetDefectReasons service	
	operation within Utility Service.	
DerivedLotNumber	xs:string	
	The Lot or Batch Number as extracted from the Lot Number	
	provided by the supplier in the Issue Note LotNumber field.	
DerivedLotNumberParseError	xs:boolean	
	A flag indicating whether the parsing algorithms implemented by	
	BloodNet successfully identified the Lot Number.	
DonationLotNumber	xs:string	X(50)
Donation Lott variable	A number provided by the supplier or manufacturer that identifies	7(50)
	the donation for components or lot number for manufactured	
	products. This value is not guaranteed to be unique.	
	•	
	This identifier is frequently included on the outer packaging of	
	manufactured products as a barcode.	
Gram	xs:int	Mandatory
	The quantity of gram in each unit.	
	e.g. This value for product FLEBOGAMMA 5% DIF (10G/200ML) will	
	be 10.	
GS1Data	xs:tnsGS1Data	Only available if the unit
	It contains the minimum required product information as specified	is plasma, recombinant
	in the <u>Barcoding Specification</u> for products using GS1 DataMatrix.	and diagnostic products.
	in the <u>barcoaing specification</u> for products using GST battawiatrix.	and diagnostic products.
HasDefect	xs:boolean	Mandatory
	This can indicate there was an actual defect in the unit or there was	···airaater,
	some other inconsistency with the received unit such as it was not	
ICDT130D	ordered.	0 1 111 16
ISBT128Data	xs:tnslSBT128Data	Only available if:
	For products labelled using ISBT 128, all relevant information is	Red Cells,
	included in the National Blood Authority's National Blood Product	 Platelets,
	Catalogue. For more details, please refer to section 2.13 Barcoding.	 Clinical Fresh
		Frozen Plasma,
		 Cryoprecipitate,
		Cryo-depleted
		Plasma and;
		Serum Eye
		Drops
IssuedQuantity	xs:int	Mandatory
issucuquantity		ivialidatory
	The number of items that are indicated to have been receipted for	
	this Issue Note Line.	
IssueNoteLineID	xs:int	Mandatory
	The identifier assigned to the Issue Note Line item in BloodNet.	
ItemExpirationDate	xs:dateTime	Mandatory
	The date and time that the unit will expire according to the issue	
	note. It is the local time at the facility which is holding the unit (i.e.	
	no change based on time zone) – this does mean for example, that if	
	two units of platelets are issued with the same expiry date/time to	
	two AHPs – one in Sydney and one in Perth – that the units could	
	actually expire at a time that is three hours (or two hours in winter)	
	apart.	

II I O + i +		Mandatani
IUQuantity	xs:int This quantity is the International Unit amount for the individual presentations of Products. e.g. the '1000' in BENEFIX FACTOR IX 1000 IU.	Mandatory Integers above 0
ManufacturerCode	xs:string The Manufacturer's code that is defined within BloodNet system.	
ManufacturerID	 xs:int Unique identifier within the BloodNet system for the Manufacturer. It can be obtained from the GetManufacturers operation. 	Mandatory
ManufacturerItemCode	xs:string The unique Component Code or Product Code provided by the Manufacturer.	
Modifiers	tns:ArrayOfModifierBasic Zero-to-many modifiers can be attached to a component.	
Patient	tns:Patient A patient may be attached to this Issue Note Line.	
Percentage	xs:string The percentage concentration of the product. e.g. This value for product FLEBOGAMMA 5% DIF (10G/200ML) will be '5%'.	
PhenotypeBarcode	A numeric sequence encoded as a barcode representing the exact antigens contained in a component. The phenotype string is provided by the Blood Service on units where they have been tested.	
PhenotypeText	A space delimited string containing the phenotype information provided for the Component unit. Products have an empty value. The phenotype string is provided by the Blood Service on units where they have been tested. e.g. R1r C+ E- c+ e+ K-	
ProductID	xs:int The unique identifier for a Product defined within BloodNet. It can be obtained from the GetSupplierProducts operation.	
ProductionDate	xs:dateTime,.	
ReceiptedBy	xs:string The logged in user's full name in BloodNet who performed the receipting. The last name will be in upper case. For example: FirstName LASTNAME.	
ReceiptedDateTime	xs:dateTime The UTC date and time that the Issue Note Line was receipted into.	Mandatory
ReceiptedSequence	A number representing the order that the item was Receipted. It is unique within each Issue Note – even over many receipting sessions. It is used to ensure the order in which items are receipted is replicated in the LIS. Items should be unpacked and receipted into BloodNet and stored in such a way as the original receipting sequence is maintained. Once receipting is complete and group labels are printed they can be attached to the correct unit based on the physical order and the Receipted Sequence.	Mandatory Integer greater than 1
RFID	tns:RFID Radio Frequency Identification. Not currently used. Reserved for future use.	
RhBloodGroupPhenotype	xs:boolean Flag indicating whether the unit is RhD positive or RhD negative.	
SupplierComponentID	xs:int The BlooodNet internal supplier component ID for this unit. This can be obtained from the <i>GetSupplierComponents</i> service operation in Utility Service.	
SupplierItemCode	xs:string A unique identifier for the Product or Component as provided by the	X(50)

SupplierItemName	supplier. Presently this value is provided by the Blood Service but will contain Product or Component Codes from other suppliers in the future. The uniqueness of this value must be ensured by the supplier and will only be unique within the supplier i.e. other suppliers may generate the same value. **xs:string** The full name of the Component or Product provided by the Supplier. Example: RED CELLS IN SAG-M LEUCODEPLETED, BENEFIX FACTOR IX 1000 IU.	
SupplierID	xs:int The Supplier ID as detailed in BloodNet	Mandatory
UnacknowledgedReceivedQuantity	When receipting over more than one session, particularly for products or anything that does not exist as a single Issue Note Line, this value represents the number of items receipted that have not been acknowledged. This value needs to be taken into consideration with AcknowledgedReceivedQuantity to determine how many items have actually been received for this Issue Note Line. If delivery was received in error and the items were put into stock the UnacknowledgedReceivedQuantity value would be the number of items to put into stock but HasDefect would be set to true. This set of units would usable units and should pass receipting in the LIS pending any other checks required.	Mandatory
UnitVolume	The volume of each unit in millilitres. While the quantity contained and net volume values in several standards are close to usable none are clear enough to be of any benefit and the additional flexibility offered by these standards does not warrant the use of them. As a result the UnitVolume is the actual or stickered volume of the product or component if it is known. e.g. This value for product FLEBOGAMMA 5% DIF (10G/200ML) will be 200.	

ISBT128Data

ISBT 128 DataMatrix for all fresh blood products (Red Cells, Platelets, Clinical Fresh Frozen Plasma, Cryoprecipitate, Cryo-depleted Plasma and Serum Eye Drops). For more details, please refer to section 2.13 Barcoding.

Name	Definition	Constraint
BloodGroup	xs:string This field indicates the blood groups [ABO and RhD] of a product and may include information defining the type of donation or collection.	(6)
CollectionDateTime	xs:dateTime It indicates the date and time of collection or recovery of the product.	
DonationIdentificationNumber	xs:string Donation Identification Number (DIN) is a unique identification of a donation event [collection or recovery] or a product pool from anywhere in the world over a one hundred year period.	X(16)
ExpiryDateTime	xs:dateTime The date and time that the unit will expire according to the issue note. It is the local time at the facility which is holding the unit (i.e. no change based on time zone) – this does mean for example, that if two units of platelets are issued with the same expiry date/time to two AHPs – one in Sydney and one in Perth – that the units could actually expire at a time that is three hours (or two hours in winter) apart.	
ProductCode	 xs:string Identify a product intended for human use. optionally encode information about the type of donation or collection, and Encode whether or not the product has been divided. 	X(10)
SpecialTesting	xs:string It provides information regarding red blood cell phenotypes, CMV antibody, IgA, Parvovirus B19, and Haemoglobin S status of the product.	X(20)

GS1Data

GS1 DataMatrix for all plasma, recombinant and diagnostic products at the level of unit packaging. For more details, please refer to <u>section 2.13 Barcoding</u>.

Name	Definition	Constraint
ExpiryDate	xs:dateTime	X(17)
	The date and time that the unit will expire according to the supplier. It	
	is the local time at the facility which is holding the unit.	
GTIN	xs:string	X(20)
	It is the Global Trade Item Number for this unit.	
LotNumber	xs:string	
	It is the Batch/Lot number for this unit.	X(10)
SerialNumber	xs:string	X(21)
	The Serial Number of the unit.	

Patient

When an Issue Note Line is intended for a patient, their details may be attached to the Issue Note Line by the supplier.

Name	Definition	Constraint
ABOGroupPhenotype	tns:ABOGroupPhenotype	
	The ABO Blood Group, please see the ABOGroupPhenotype	
	enumeration.	
BirthDate	xs:dateTime	Date
	The date that the patient was born.	
FirstName	xs:string	X(40)
	Patient's First Name. Health services must ensure that they have	
	addressed all legislative and policy obligations before exchanging this	
	data element with BloodNet.	
IHI	xs:long	
	The patients Individual Healthcare Identifier. Health services must	
	ensure that they have addressed all legislative and policy obligations	
	before exchanging this data element with BloodNet.	
LastName	xs:string	X(40)
	The patients last name. Health services must ensure that they have	
	addressed all legislative and policy obligations before exchanging this	
	data element with BloodNet.	
RhBloodGroupPhenotype	xs:boolean	
	Flag indicating whether the unit is RhD positive or RhD negative.	
SexCode	tns:SexCode	
	A code indicating the biological distinction between male and female as	
	reported by a person or as determined by an interviewer. Please refer to	
	SexCode enumeration.	
URNumber	xs:string	X(30)
	An AHP generated unique reference number to identify the patient. As	
	the format for the URN number or MRN of a patient is controlled by the	
	system the patient is registered in, this field is left open.	

ModifierBasic

Name	Definition	Constraint
ModifierID	xs:int	
	The BloodNet Modifier ID for a modifier attached to this Issue Note Line.	
	One or more of the Modifier ID values returned from the	
	GetAvailableModifiers service operation within Utility Service.	

RFID

The RFID entity is not mandatory and there cannot be any more than one of them for the Issue Note Line they represent.

Name	Definition	Constraint
MB01	xs:base64Binary	
	The contents of Memory Bank 01 of a RFID Tag or equivalent. The data	
	contained in this field is dump of all information stored in one of the	
	Memory Banks of the RFID tag. Assuming the implementation we decide	
	upon is based on the ISO/IEC 18000-6 standard this will be MB01 or the	
	Unique Unit Identification number. The field size is 128 bits to	
	correspond to the full MB01 size rather than the size provided by the	
	Memory Bank for the UII (96 bits).	
MB11	Xs:base64Binary	
	The content of Memory Bank 11 of a RFID Tag or equivalent. The data	
	contained in this field is dump of all information stored in one of the	
	Memory Banks of the RFID tag. Assuming the implementation we decide	
	upon is based on the ISO/IEC 18000-6 standard this will be MB11 or the	
	user data Memory Bank. The field size of 4096 bits is not guaranteed to	
	fit all the data we require however as the data in MB11 must conform to	
	the list of Data Identifiers and Application Identifiers in ANSI MH10.8.2	
	there is probably limited use for this for large data applications. The	
	primary use for this will be storing values current stored in barcodes.	
	Any information stored in this field that matches a field on the Issue	
	Note Line or Issue Note will be extracted from this data and stored on	
	the appropriate field on the Issue Note or Issue Note Line.	
MiscellaneousData	Xs:base64Binary	
	The content from an RFID tag that does not fit into MB01 or MB11. This	
	field will contain any data from an RFID tag that does not fit into MB01	
	and MB11 for example data from a temperature logger.	
UnitIdentificationNumber	xs:string	
	A semi unique number of the unit of component or product as	
	contained in the RFID tag or other permanently attached unique code.	
	This may be in the form of an EPC SGTIN-96, ISBT-128 Donation	
	Identification Number or some other format - a standard has not been	
	agreed upon. The goal will be that whatever standard is agreed upon	
	provides a unique unit code here and that code fits within the allocated	
	memory. It is understood that if the ISBT-128 Donation Identification	
	Number is stored here then the unit will not be unique. This value may	
	be a duplicate of the MB01 data.	

3.5.2 Acknowledge Receipted Issue Notes

When a user receipts an issued item in a LIS, there is a requirement for the lab to send an acknowledgement to BloodNet indicating that the unit is now in stock at the facility.

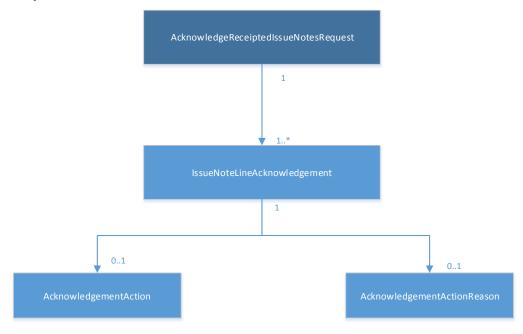
Process Rules

- Following the call to Get Receipted Issue Note service operation the client should make a second call to the AcknowledgeReceiptedIssueNotes service to acknowledge receipt of these items.
- Failure to call this service operation will result in the same items being returned in the next call to get unacknowledged items.

Service Operation

AcknowledgeReceiptedIssueNotesResponse AcknowledgeReceiptedIssueNotes (AcknowledgeReceiptedIssueNotesRequest)

Request Contract



Acknowledge Receipted Issue Notes Request

This contract contains an array of IssueNoteLineAcknowledgement.

Name	Definition	Constraint
IssueNoteLineAcknowledgement	tns:ArrayOflssueNoteLineAcknowledgement	

Is sue Note Line Acknowledgement

Name	Definition	Constraint
AcknowledgedBy	xs:string	
	The name of the person who performed the acknowledgement.	
Action	tns:AcknowledgementAction	Mandatory
	The action that was taken for the Issue Note Line during the Receipting	
	process – specifically whether it was accepted or rejected. Please refer	
	to AcknowledgementAction enumeration.	
ActionReason	tns:AcknowledgementActionReason	Mandatory
	The reason the action chosen was taken during the Receipting process.	
	See the AcknowledgementActionReason enumeration.	
ClientTransferEventNumber	xs:string	
	A LIS supplied number relating to a particular Issue Note transfer event	
	that can be used to assist in marking a set of Issue Note related data	
	back to unacknowledged. A LIS should provide a unique/semi unique	
	value back to BloodNet to assist in identification of the items in a	
	transfer event or receipting action. This value can be searched for within	
	BloodNet to identify items to be unacknowledged so they can then be	
	sent back to the LIS. It is up to the implementation on the LIS side to	
	determine whether all items in a single receipting event get the same	
	event number or each line is to be treated individually.	
es alla di cario di con		
FacilityUnitUniqueIdentifier	xs:string The unique unit identifier attached to a unit but he Facility. BloodNet	
	The unique unit identifier attached to a unit by the Facility. BloodNet	
	can leverage this value for more accurate data keeping within any	
	Facility that has put in place procedures to more accurately track an	
	individual Component or Product unit The value provided here would	
	be used for tracking the item in later unit fate calls.	
IssueNoteLineID	xs:int	Mandatory
	The Identifier of the issue note line to be acknowledged. This can be	
	obtained from the GetReceiptedIssueNotes method. As lines are	
	accepted or rejected during receipting the results should be sent back to	
	BloodNet. All Issue Note Line ID's from the same issue note do not have	
	to be sent back at the same time, and Issue Note Lines from several	
	issue notes can be sent back together. This also does not have to	
	happen as each Issue Note Line is processed during receipting, however	
	in order to reduce the number of Issue Note Lines that are sent down	
	more than once this process should be performed as soon as possible	
	after being receipted.	
Quantity	xs:int	Mandatory
	The quantity of items that was accepted or rejected into the LIS. The	Integer greater
	value should be greater than zero and less than the total number of	than 0
	items on the issue note. For items that are not uniquely identified this	
	allows a number of the items represented by an individual line to be	
	acknowledged. For items that are uniquely identified this should always	
	be one. If the number of items received is greater than the number of	
	receipted items, the number of items acknowledged will be the number	
	of receipted items.	
	P	
		i

Response Contract

AcknowledgeReceiptedIssueNotesResponse

This contract contains a GUID value which correlates with current service operation request.

3.5.3 Real Time Inventory Levels

Real Time Inventory Levels Services allow laboratories to provide up to date information of their stock levels. This information is used by BloodNet to assist BloodNet website users with stock level information required when placing a stock order. It is used by the NBA, Jurisdictions and the supplier to manage the national supply of blood and blood products.

Process Rules

Inventory Levels can be provided for a laboratory or all laboratories managed by a LIS. Data will be aggregated to the Product/Component level and must only include units that are available for transfusion. For example, units that are cross-matched for a patient must not be reported in the same way as they are not normally available for issue to another patient on demand.

Inventory levels for a Component with a blood group and a modifier would be considered one inventory level item. Inventory levels are not at the unit level and do not include a lot number or an expiry date. A LIS should provide updated inventory levels for all of the laboratories it holds data for at each call.

Real time inventory levels must be provided **every fifteen** minutes unless negotiated separately with the National Blood Authority. If inventory levels for several Facilities are being provided from one LIS and the calls only include one Facility then several consecutive calls can be made until the entire inventory of the LIS has been provided. The data provided by this method is not validated in BloodNet against agreed inventory levels, issued, receipted or fated units and will therefore allow data to be provided that is improbable when considering the other data sets contained in BloodNet.

Real time inventory data for components is expected to contain modifier information if it is to be presented in the ordering screens for the best effect. Failure to do so will only provide real time inventory levels for the basic components. Additionally if certain components and modifiers, or products are represented in the LIS by a different product type the LIS would be expected to make the conversion back into the appropriate BloodNet component modifier combination.

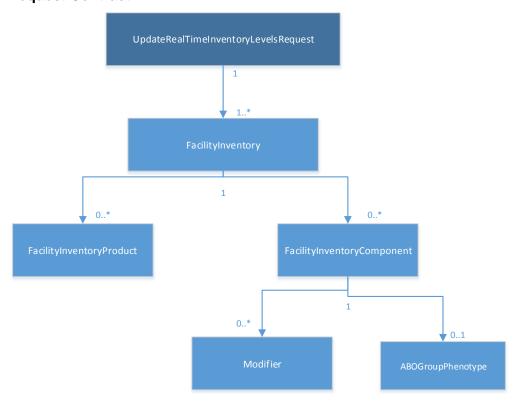
In certain scenarios, where data is not processed, such failures will be made available for review through the action logs and in future, via email notification when such a failure occurs. This removes the LIS from the process of managing data errors on the BloodNet side and also removes any requirement for the LIS to handle invalid data.

The Real Time Inventory levels provided through this service will be displayed to users of the BloodNet website on the Stock Order Templates, indicating the date and time of the last update.

Service Operation

UpdateRealTimeInventoryLevelsResponse UpdateRealTimeInventoryLevels
(UpdateRealTimeInventoryLevelsRequest)

Request Contract



Update Real Time Inventory Levels Request

Name	Definition	Constraint
Date	xs:dateTime	Any date in the past.
	The date/time (in UTC) contained in this real time inventory request.	The date should be
		adjusted for UTC time.
FacilityInventories	tns:ArrayOfFacilityInventory	
	An array of FacilityInventory types.	

FacilityInventory

Name	Definition	Constraint
AllocatedComponents	tns: ArrayOfFacilityInventoryComponent	
	An array of FacilityInventoryComponent types that have been allocated to	
	patients.	
AllocatedProducts	tns:ArrayOfFacilityInventoryProduct	
	An array of FacilityInventoryProduct types that have been allocated to	
	patients.	
FacilityID	xs:int	Integer greater
	A unique identifier of a Facility within BloodNet system. It can be obtained	than 0;
	from the GetManagedFacilities method.	Mandatory
UnallocatedComponents	tns:ArrayOfFacilityInventoryComponent	
	An array of FacilityInventoryComponent types that have not been	
	allocated to patients.	
UnallocatedProducts	tns:ArrayOfFacilityInventoryProduct	
	An array of FacilityInventoryProduct types that have not been allocated to	
	patients.	

Facility Inventory Component

Component items in facility inventory for each component type / modifier combination.

Name	Definition	Constraint
ABOGroupPhenotype	tns:ABOGroupPhenotype	
	The ABO Blood Group, please see the ABOGroupPhenotype enumeration.	
ComponentID	xs:int	
	The BloodNet internal Component ID. This can be obtained from	
	GetFacilityRoutineComponents service operation within utility services.	
Modifiers	tns:ArrayOfModifierBasic	
	Zero-to-many modifiers can be attached to a component.	
OnHand	xs:int	Mandatory
	The number of units in this stock category.	
RhBloodGroupPhenotype	xs:boolean	
	Flag indicating whether the unit is RhD positive or RhD negative.	
SupplierComponentID	xs:int	Mandatory
	The Supplier Component ID within BloodNet system. This can be obtained	
	from <i>GetSupplierComponents</i> service operation within utility services.	

Facility Inventory Product

Name	Definition	Constraint
OnHand	xs:int	Mandatory
	The number of units in this stock category.	
ProductID	xs:int	
	The BloodNet Product ID for this unit if it is a Product. It can be obtained from	
	GetFacilityRoutineProducts within Utility services.	
SupplierProductID	xs:int	Mandatory if
	The SupplierProductID within BloodNet system. This can be obtained from	ProductID or
	GetSupplierProducts service operation within utility services.	GTIN not
		supplied
GTIN	xs:int	
	The Global Trade Identification Number for the product.	

ModifierBasic

Zero-to-many modifiers can be attached to a component. Modifiers represent a specific requirement for a component that cannot (is not) represented by a different product. Modifiers are used for things such as 'Irradiated', 'CMV Negative', and '< 10 Days' Components. Modifiers cannot be attached to a product. See the *GetAvailableModifiersResponse* for more information.

Name	Definition	Constraint
ModifierID	xs:int	Mandatory
	The BloodNet Modifier ID for a modifier attached to this Issue Note	
	Line. One of the Modifier ID values returned from the	
	GetAvailableModifiers service operation within Utility Service	

Response Contract

UpdateRealTimeInventoryLevelResponse

This contract contains a GUID value which correlates with current service operation request.

3.5.4 Fate of Unit

The fate of unit data set is provided per unit as the status of the unit changes.

Process Rules

The Fate of a unit should be provided whenever that unit is in a state in which its Fate is determined or changed.

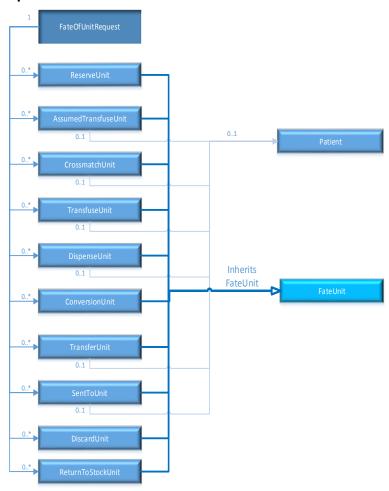
- The service does not need to be called when the unit arrives at the laboratory.
- The SentTo unit can be sent when a Crossmatched unit has been sent to a ward or particular area for use by the patient that was allocated the product at Crossmatch.
- The Dispense unit should be sent when the unit has been allocated (either serologically or by direct electronic issue) to a specific patient.
- Assume Transfuse unit should be sent if the unit has been sent for use and has not been returned after a set time frame, so is assumed to be transfused by the patient that was allocated at Crossmatch.
- Reserve unit should be sent when unit has been 'put aside' for a specific patient, but not yet
 allocated by Crossmatch or direct issue. The product should not be counted in available
 inventory.
- Convert unit should be sent when FFP unit that has been thawed and converted to ELP or Red cell unit that has been irradiated.
- The Discard unit should be sent when a unit is recorded as Discarded or equivalent status.
- Transfuse unit should be sent when a unit is known to have been transfused to the patient that was allocated at Crossmatch.
- Transferred unit should be sent when the unit has been moved to another site and should now appear in their inventory (or be discarded by them).
- Return to Stock unit can be sent to reverse the above fate types.

Fate must include the facility that the unit was fated at, the Donation/Lot Number, BloodNet internal Supplier Component ID/Product ID, Collection Date and Expiry Date will indicate whether the product was Dispensed, Discarded, Reserved, Assume Transfused, Transfused, or Transferred to another laboratory. For detail information, Please see following Request Contract section of Fate of Unit.

Service Operation

FateOfUnitResponse FateOfUnit(FateOfUnitRequest fateOfUnitRequest)

Request Contract



FateOfUnitRequest

Name	Definition	Constraint
AssumedTransfuseUnits	tns:ArrayOfAssumedTransfuseUnit	
ConvertUnits	tns:ArrayOfConvertUnit	
CrossMatchUnits	tns:ArrayOfCrossMatchUnit	
DiscardUnits	tns:ArrayOfDiscardUnits	
DispenseUnits	tns:ArrayOfDispenseUnit	
ReserveUnits	tns:ArrayOfReserveUnit	
ReturnToStockUnits	tns:ArrayOfReturnToStockUnit	
SentToUnits	tns:ArrayOfSentToUnit	
TransferUnits	tns:ArrayOfTransferUnit	
TransfuseUnits	tns:ArrayOfTransfuseUnit	

FateUnit

Name	Definition	Constraint
Comments	xs:string	X(1000)
	The comments that relate to the fate unit.	
DonationLotNumber	xs:string A number provided by the supplier or manufacturer that identifies the donation for components or lot number for manufactured products. This value is not guaranteed to be unique. This identifier is frequently included on the outer packaging of	Mandatory
	manufactured products as a barcode.	
ExpiryDate	xs:dateTime The date and time that the unit will expire according to the issue note. It is the local time at the facility which is holding the unit (i.e. no change based on time zone) – this does mean for example, that if two units of platelets are issued with the same expiry date/time to two AHPs – one in Sydney and one in Perth – that the units could actually expire at a time that is three hours (or two hours in winter) apart. For example: • Fresh Component: YYYY-MM-DD 23:59:00 (e.g. 2015-06-16 23:59:00). • Product: YYYY-MM-DD 00:00:00(e.g. 2016-03-31 00:00:00).	Mandatory
FacilityID	xs:int	Mandatory
FacilityUnitUniqueIdentifier	Unique Identifier of a Facility within BloodNet system. xs:string The unique unit identifier attached to a unit by the Facility. This is the value chosen by a Facility or LIS to uniquely identify a unit as a component or product. It is the LIS's responsibility to ensure the value is unique for the Facility.	Integer greater than 0
FatedBy	xs:string The name of the user who fated the unit.	
PreviousStatus	xs:string The previous status of this unit.	
ProductID	xs:int The BloodNet Product ID for this unit if it is a Product .This can be obtained from GetBloodNetProduct service operation within Utility services.	Mandatory only if the unit is a product.
Quantity	The number of units that this unit fate represents. If the unit is individually tracked then the quantity will always be one. For units that are not individually tracked then the quantity can be above one.	Mandatory Integer greater than 0
SupplierComponentID	xs:int The Supplier Component ID defined within BloodNet system. This can be obtained from GetSupplierComponents service operation within utility services.	Mandatory only if the unit is a fresh component. Integer greater than 0
AllocatedPatient	tns: Patient The patient allocated the unit.	This field is Mandatory for the following fate episodes:

Patient

Name	Definition	Constraint
ABOGroupPhenotype	tns:ABOGroupPhenotype	
	The ABO Blood Group, please see the ABOGroupPhenotype enumeration.	
BirthDate	xs:dateTime The date that the patient was born.	Mandatory – If unknown use 1/1/1
FirstName	xs:string The patient's First Name. Health services must ensure that they have addressed all legislative and policy obligations before exchanging this data element with BloodNet.	X(40)
IHI	xs:long The patient's Individual Healthcare Identifier. Health services must ensure that they have addressed all legislative and policy obligations before exchanging this data element with BloodNet.	
LastName	xs:string The patient's last name. Health services must ensure that they have addressed all legislative and policy obligations before exchanging this data	X(40)
RhBloodGroupPhenotype	element with BloodNet. xs:boolean Flag indicating whether the unit is RhD positive or RhD negative.	
SexCode	tns:SexCode A code indicating the biological distinction between male and female as reported by a person or as determined by an interviewer. Please refer to SexCode enumeration.	Mandatory
URNumber	An AHP generated unique reference number to identify the patient. As the format for the URN number or MRN of a patient is controlled by the system the patient is registered in, this field is left open.	X(30) Mandatory

AssumedTransfuseUnit

Name	Definition	Constraint
Assumed Transfuse Date Time	xs:dateTime	Mandatory
	The assumed date/time the transfusion was performed.	It is a UTC date time
		that is in the past.
CustomTransfuseLocation	xs:string	X(100)
	The location within the hospital premises that the transfusion	Mandatory if neither
	occurred. If the transfusion location is neither in the list returned	TransfuseLocationID
	from GetTransfusionLocations nor GetCustomLocations within	nor
	Utility services then use this filed to specify the transfusion	CustomTransfuseLocati
	location.	onID provided.
		This field will be
		ignored if
		CustomTransfuseLocati
		onID or
		TransfuseLocationID is
		provided.
CustomTransfuseLocationID	xs:int	Mandatory if
	The location within the hospital premises that the transfusion	TransfuseLocationID is
	occurred and it is one of the custom locations created within BloodNet for a facility.	not provided.
	It is one of the CustomLocationID values returned from	This field will be
	GetCustomLocations within Utility services.	ignored if
	detailed and the services.	TransfuseLocationID is
		provided.
MedicalOfficerFirstName	xs:string	X(50)
	The First Name of the person who ordered the transfusion. Health	
	services must ensure that they have addressed all legislative and	
	policy obligations before exchanging this data element with	
	BloodNet.	
MedicalOfficerLastName	xs:string	X(50)
	The Last Name of the person who ordered the transfusion. Health	
	services must ensure that they have addressed all legislative and	
	policy obligations before exchanging this data element with	
	BloodNet.	
MedicalOfficerHPI-I	xs:int	
	The HPI-I of the person who ordered the transfusion. Health	
	services must ensure that they have addressed all legislative and	
	policy obligations before exchanging this data element with	
	BloodNet.	
MedicalOfficerSpeciality	xs:string	
ivicultatornicerspeciality		
TransfuseLocationID		It should be provided if
		7 7
	Trom Sections justonicocutions within Othicy services.	on should be provided.
TransfuseLocationID	The Speciality of the person who ordered the transfusion. xs:int It is the one of the locations that were defined by the BloodNet system where transfusion was performed within the hospital premises. It is one of the TransfusionLocationID values returned from GetTransfusionLocations within Utility services.	It should be provided applicable. Otherwise CustomTransfuseLoca onID or CustomTransfuseLoca

ConvertUnit

Name	Definition	Constraint
ConvertDateTime	xs:dateTime	Mandatory
	It is the UTC date time when conversion was performed	It is a UTC date time that is in the
	on this unit.	past.
ConvertTypeID	xs:int	Mandatory
	The conversion type that was performed on a unit.	
	Please refer to: <u>ConvertType</u> enumeration.	

Crossmatch Unit

Name	Definition	Constraint
CrossmatchDateTime	xs:dateTime	Mandatory
	The assumed date time the transfusion was performed.	It is a UTC date
		time that is in the
		past.
Medical Officer First Name	xs:string	X(50)
	The First Name of the person who ordered the	
	transfusion. Health services must ensure that they have	
	addressed all legislative and policy obligations before	
	exchanging this data element with BloodNet.	
MedicalOfficerLastName	xs:string	X(50)
	The Last Name of the person who ordered the	
	transfusion. Health services must ensure that they have	
	addressed all legislative and policy obligations before	
	exchanging this data element with BloodNet.	
MedicalOfficerHPI-I	xs:int	
	The HPI-I of the person who ordered the transfusion.	
	Health services must ensure that they have addressed all	
	legislative and policy obligations before exchanging this	
	data element with BloodNet.	
MedicalOfficerSpeciality	xs:string	
	The Speciality of the person who ordered the transfusion.	

DiscardUnit

Name	Definition	Constraint
CustomDiscardLocation	xs:string	X(100)
	The location within the hospital premises where the discard	It is required when neither
	was performed; however if this location is neither in the list of	DiscardLocationID nor
	locations that returned from GetDiscardLocations nor	CustomDiscardLocationID is
	GetCustomLocations within Utility Services then use this filed	provided.
	to specify the discard location.	This filed will be ignored if
		one of
		CustomDiscardLocationID or
		DiscardLocationID provided.
CustomDiscardLocationID	xs:int	It is required when
	The location within the hospital premises where the discard	DiscardLocationID is not
	was performed at and it is one of the custom locations created	provided.
	within BloodNet for a facility.	This filed will be ignored if
	It is one of the CustomLocationID values returned from	DiscardLocationID provided.
	GetCustomLocations within Utility services.	
DiscardDateTime	xs:dateTime	Mandatory
	It is the UTC date time when discard was performed on this	It is a UTC date time that is in
	unit. This value is not related to the expiry date of the unit or	the past.
	the date that the discard was entered into the system but the	
	date the discard actually occurred. If units are discarded and	
	recorded as discarded on paper before being put into the	
	system the value should be the date that record was taken on	
	paper.	
DiscardLocationID	xs:int	It is required if applicable,
	The location that the discard was performed at. This location is	otherwise the
	one of the discard locations defined by BloodNet system. It is	CustomDiscardLocationID or
	one of DiscardLocationID values from the GetDiscardLocations	CustomDiscardLocation
	within Utility services.	should be provided.
DiscardReasonID	xs:int	Mandatory
	The reason that the discard was performed based on a list of	
	discard reasons defined by the BloodNet User Group. It is one	
	of the DiscardReasonID values returned from	
	GetDiscardReasons within Utility services.	

DispenseUnit

Name	Definition	Constraint
CustomDispenseLocation	xs:string	X(100)
	The location that the unit has been dispensed within the hospital	It is required if neither
	however it is neither one of the location values returned from	DispenseLocationID
	GetDispenseLocations nor GetCustomLocations within Utility	nor
	services.	CustomDispenseLocationID
		is provided.
		This field will be ignored if
		one of
		CustomDispenseLocationID
		or DispenseLocationID
		provided.
CustomDispenseLocationID	xs:int	It is required when
	The location within the hospital premises where the dispense action	DispenseLocationID is not
	was performed and it is one of the custom locations created within	provided.
	BloodNet for a facility.	This field will be ignored if
	It is one of the CustomLocationID values returned from	DispenseLocationID
	GetCustomLocations within Utility services.	provided.
DispenseDateTime	xs:dateTime	Mandatory
	The date time when dispense was performed on the unit.	It is a UTC date time that in
		the past.
DispenseLocationID	xs:int	It should be provided if
	The location that the unit has been dispensed within the hospital. It	applicable. Otherwise,
	is one of the DispenseToLocationID values returned from	CustomDispenseLocationID
	GetDispenseToLocations within Utility services.	or CustomDispenseLocation
		should be provided.

ReserveUnit

Name	Definition	Constraint
ReserveDateTime	xs:dateTime	Mandatory
	The date time when the unit was 'put aside' for a specific patient,	A UTC date time that is in
	but not yet allocated by Crossmatch or direct issue.	the past.

Return To Stock Unit

Name	Definition	Constraint
ReturnToStockDateTime	xs:dateTime	Mandatory
	The date time when the unit was returned to stock from its previous	A UTC date time that is in
	status. E.g. a unit crossmatched to a patient that was returned back	the past.
	to stock.	

SentToUnit

Name	Definition	Constraint
SentToCustomLocation	xs:string	X(100)
	The location that the unit has been sent to within the hospital but it	It is required if neither
	is neither one of the locations returned from GetSentToLocations	SentToLocationID nor
	nor <i>GetCustomLocations</i> within Utility services.	SentToCustomLocationID is provided.
		This field will be ignored if either SentToLocationID or SentToCustomLocationID is provided.
SentToCustomLocationID	xs:int	It is required if
	The location within the hospital premises where the unit has been sent to and it is one of the custom locations created within BloodNet for a facility.	SentToLocationID is not provided.
	,	It will be ignored if
	It is one of the CustomLocationID values returned from GetCustomLocations within Utility services.	SentToLocationID is provided.
SentToDateTime	xs:dateTime	Mandatory
	The date time when unit was sent to the destination within the	It is a UTC date time that in
	facility (hospital).	the past.
SentToLocationID	xs:int	Required if applicable,
	The location that the unit has been sent to within the hospital. It is	otherwise
	one of the SentToLocationID values returned from	SentToCustomLocationID
	GetSentToLocations within Utility services.	or SentToCustomLocation should be provided.

TransferUnit

Name	Definition	Constraint
TransferDateTime	xs:dateTime	Mandatory
	The date and time that the transfer was performed on. This value represents the date and time that a unit is going to be transferred to another facility. It is understood that is it not practical to record the date and time that a unit is picked up by a courier and	It is a UTC date time in the past.
	consider any date value that appropriately represents the time a unit is transferred is acceptable.	
TransferReasonID	xs:int The reason that the transfer was performed on this unit based on a list of transfer reasons defined by BloodNet User Group. It is one of the TransferReasonID values returned from GetTransferReasons within Utility services.	Mandatory
TransferToCustomLocation	xs:string The location the unit was/is being transferred to that is not managed by BloodNet. Facilities, Distribution Sites, component or product users, and suppliers that are not managed by BloodNet are considered Custom Locations.	Required if none of TransferToFacilityID, TransferToCustomLocationID and TransferToDistributionSiteID is provided. Ignored if one of TransferToFacilityID, TransferToCustomLocationID and TransferToDistributionSiteID is provided.
TransferToCustomLocationID	xs:int The location the unit was/is being transferred to that is not managed by BloodNet. However these locations were created by BloodNet users for a facility. It is one of the CustomLocationID values returned from the GetCustomTransferLocations within Utility services.	Required if none of TransferToFacilityID and TransferToDistributionSiteID is provided. Ignored if one of TransferToFacilityID and TransferToDistributionSiteID is provided.
TransferToDistributionSiteID	xs:int The identifier of the distribution site that the unit was transferred to. If the unit has been recalled by supplier or otherwise sent back to the supplier the Destination Distribution Site ID should be provided.	Required if transfer to a distribution site.
TransferToFacilityID	xs:string The facility ID within the BloodNet system that this unit was transferred to. This is one of FacilityID values that returned back from GetManagedFacilities service operation within Utility Service.	Required if transfer to a BloodNet managed facility.

Transfuse Unit

Name	Definition	Constraint
CustomTransfuseLocation	xs:string The location within the hospital premises that the transfusion occurred. If the transfusion location is neither in the list returned from GetTransfusionLocations nor GetCustomLocations within Utility services then use this filed to specify the transfusion location.	X(100) Mandatory if neither TransfuseLocationID nor CustomTransfuseLocationID provided. This field will be ignored if CustomTransfuseLocationID or TransfuseLocationID is provided.
CustomTransfuseLocationID	xs:int The location within the hospital premises that the transfusion occurred and it is one of the custom locations created within BloodNet for a facility. It is one of the CustomLocationID values returned from GetCustomLocations within Utility services.	Mandatory if TransfuseLocationID is not provided. This field will be ignored if TransfuseLocationID is provided.
Medical Officer First Name	xs:string The First Name of the person who ordered the transfusion. Health services must ensure that they have addressed all legislative and policy obligations before exchanging this data element with BloodNet.	X(50)
MedicalOfficerHPI-I	xs:int The HPI_I of the person who ordered the transfusion. Health services must ensure that they have addressed all legislative and policy obligations before exchanging this data element with BloodNet.	
MedicalOfficerLastName	xs:string The Last Name of the person who ordered the transfusion. Health services must ensure that they have addressed all legislative and policy obligations before exchanging this data element with BloodNet.	X(50)
MedicalOfficerSpeciality	xs:string The Speciality of the person who ordered the transfusion.	
TransfuseDateTime	xs:dateTime The assumed DateTime the transfusion was performed.	Mandatory It is a UTC date time that is in the past.
TransfuseLocationID	xs:int It is the one of the locations that were defined by the BloodNet system where transfusion was performed within the hospital premises. It is one of the TransfusionLocationID values returned from GetTransfusionLocations within Utility services.	It should be provided if applicable. Otherwise CustomTransfusLocationID or CustomTransfusLocation should be provided.

3.5.5 Utility Services

The Utility Service contains a number of service operations which provide information (such as reference data) from BloodNet system. Each of these service's contract has been provided in the following section.

GetAvailableModifiers

This returns all modifiers available within BloodNet. These modifiers are used to define modifiers imported using GetReceiptedIssueNotes and when providing real time inventory levels.

GetAvailableModifiersRequest: there is no field in this request.

GetAvailableModifiersResponse:

Name	Definition
Modifiers	tns:ArrayOfModifier
	Returns an array of Modifiers available for a unit.

Modifier Type:

Name	Definition	Constraint
Deprecated	xs:boolean	
	A flag indicating that the record has been deprecated and is not available for	
	use.	
Description	xs:string	
	The description of the modifier, possible values: Irradiated, CMV negative,	
	Autologous Blood.	
LastUpdated	xs:datetime	
	The recent date time this record was updated.	
ModifierID	xs:int	Mandatory
	Unique identifier within the BloodNet system for the Modifier.	
SerialNumber	xs:long	
	A number indicating an arbitrary version of the record.	

GetBarcodeTypes

This returns an array of available Barcode Types being used within BloodNet.

GetBarcodeTypesRequest: no field required in this request.

GetBarcodeTypesResponse:

Name	Definition
BarcodeTypes	tns:ArrayOfBarcodeType
	An array of BarcodeType types.

BarcodeType type:

Name	Definition	Constraint
BarcodeTypeID	xs:int	Mandatory
	Unique identifier within the BloodNet system for the Barcode type.	
ContainsCustomEncoding	xs:boolean	Mandatory
	Indicates whether the Barcode contains additional data or not.	
Deprecated	xs:boolean	
	A flag indicating that the record has been deprecated and is not	
	available for use.	
Description	xs:string	
	Description of the Barcode encoding this barcode represents.	
HasStartStopCodes	xs:boolean	Mandatory
	Indicates whether the Barcode has start and stop codes.	
IsConcatenated	xs:boolean	Mandatory
	Indicates the whether the Barcode is a concatenated or not.	
IsISBT128	xs:boolean	Mandatory
	Indicates whether the Barcode complies with the ISBT standard.	
IsGS1	xs:boolean	Mandatory
	Indicates whether the Barcode complies with the GS1 standard.	
LastUpdated	xs:datetime	
	The recent date time this record was updated.	
Length	xs:int	Mandatory
	Expected length of the Barcode.	
SerialNumber	xs:long	
	A number indicating an arbitrary version of the record.	
Symbology	xs:string	X(30)
	Description of the symbology used by the Barcode Type.	
UsesApplicationIdentifiers	xs:boolean	Mandatory

GetBloodNetProduct

This returns a specific Product within BloodNet based on the ProductID that is provided by the service operation request.

${\bf GetBloodNetProductRequest:}$

Name	Definition	Constraint
ProductID	xs:int	Mandatory
	Unique identifier within the BloodNet system for one Product.	

GetBloodNetProductResponse: Returns a BloodNet Product.

Name	Definition	Constraint
BarcodeType	tns:BarcodeType	
	For detailed information please refer to the GetBarcodeTypes Operation .	
Deprecated	xs:boolean	
	A flag indicating that the record has been deprecated and is not available	
	for use.	
LastUpdated	xs:datetime	
	The most recent date/time this record was updated.	
ProductID	xs:int	
	Unique identifier within the BloodNet system for one Product.	
ProductName	xs:string	X(50)
	The name of the product.	
ProductType	tns:ProductType	
	For detailed information please refer to the GetProductTypes Operation .	
SerialNumber	xs:long	
	A number indicating an arbitrary version of the record.	
Suppliers	tns:ArrayOfSupplier	
	For detailed information please refer to the <i>GetSuppliers Operation</i> .	

Get Candidate Products For Lot Number

This returns a list of BloodNet Products matching the LotNumber that is provided in the service operation request.

${\bf GetCandidateProductsForLotNumberRequest:}$

Name	Definition	Constraint
LotNumber	xs:string	Mandatory
	This field will be used to match products which have the same LotNumber.	

${\bf GetCandidateProductsForLotNumberResponse:}$

Name	Definition
CandidateProducts	tns:ArrayOfCandidateProduct

CandidateProduct: inherits from Product type, please refer to GetBloodNetProduct service operation.

Name	Definition	Constraint
Deprecated	xs:boolean	
	A flag indicating that the record has been deprecated and is not available	
	for use.	
ExpiryDates	q1:ArrayOfdateTime	
	The expiry dates of the product.	
LastUpdated	xs:datetime	
	The most recent date/time this record was updated.	
SerialNumber	xs: long	
	A number indicating an arbitrary version of the record.	

GetComponentTypes

This will return a list of fresh components that are used within BloodNet.

GetComponentTypesRequest: no field in this request

${\bf Get Component Types Response:}$

Name	Definition
ComponentTypes	tns:ArrayOfComponentType

ComponentType:

Name	Definition	Constraint
ComponentTypeID	xs:int	
	The component ID used within BloodNet system.	
Deprecated	xs:boolean	
	A flag indicating that the record has been deprecated and is not available	
	for use.	
LastUpdated	xs:datetime	
	The most recent date/time this record was updated.	
Name	xs:string	X(50)
	The name of the Component.	
SerialNumber	xs: long	
	A number indicating an arbitrary version of the record.	

GetCustomLocations

It returns a list of custom locations for a specific facility. This can be used to define the following items when LIS users send fate data back to LIS

- Custom discard location for Discard Unit
- Custom dispense location for Dispense Unit
- Custom sent to location for SentTo Unit
- Custom transfuse location for Transfuse Unit

${\bf GetCustomLocationsRequest:}$

Name	Definition	Constraint
FacilityID	xs:int	Integer above
,	The unique identifier of a Facility within BloodNet system	zero

${\bf Get Custom Locations Response:}$

Name	Definition	
CustomDiscardLocations	tns:ArrayOfCustomLocation	

CustomLocation:

Name	Definition	Constraint
CustomLocationID	xs:int	
	The unique identifier of CustomLocation within BloodNet system.	
Deprecated	xs:boolean	
	A flag indicating that the record has been deprecated and is not	
	available for use.	
Description	xs:string	X(200)
	The description of the custom location.	
LastUpdated	xs:datetime	
	The recent date time this record was updated.	
Location	xs:string	X(100)
	The friendly name for the Custom Location.	
SerialNumber	xs: long	
	A number indicating an arbitrary version of the record.	

GetCustomTransferLocations

It returns a list of custom transfer locations for a specific BloodNet facility. These custom transfer locations can be used when

${\bf GetCustomTransferLocationsRequest:}$

Name	Definition
FacilityId	xs:int
	A BloodNet Facility's Id. Please refer to the <i>GetFacilities service operation</i> .

${\bf Get Custom Transfer Locations Response:}$

Name	Definition
CustomTransferLocatons	tns:ArrayOfCustomTransferLocation

CustomTransferLocation:

Name	Definition	Constraint
CustomLocationID	xs:int	
	The identifier of the custom location as assigned within BloodNet.	
Deprecated	xs:boolean	
	A flag indicating that the record has been deprecated and is not available	
	for use.	
LastUpdated	xs:datetime	
	The recent date time this record was updated.	
LocationDescription	xs:string	X(200)
	The detailed description of this custom location.	
LocationName	xs:string	X(50)
	The user entered name of the location this custom transfer location	
	represents.	
SerialNumber	xs:long	
	A number indicating an arbitrary version of the record.	

GetDefectReasons

It returns a list of defect reasons which are used to define the defect reason that is specified within IssueNoteLines and imported using GetReceiptedIssueNotes.

GetDefectReasonsRequest: there is no field in this request

${\bf GetDefectReasonsResponse:}$

Name	Definition
DefectReasons	tns:ArrayOfDefectReason

DefectReason:

Name	Definition	Constraint
DefectReasonID	xs:int	
	The unique identifier of DefectReason within BloodNet system.	
Deprecated	xs:boolean	
	A flag indicating that the record has been deprecated and is not available	
	for use.	
Description	xs:string	X(500)
	Description of the DefectReason.	
LastUpdated	xs:datetime	
	The most recent date/time this record was updated.	
MustNotUser	xs:boolean	
	Indicates whether the DefectReason is usable or not.	
Name	xs:string	X(100)
	The name of the DefectReason.	
SerialNumber	xs: long	
	A number indicating an arbitrary version of the record.	

GetDiscardLocations

It returns a list of discard locations which are defined within BloodNet. These locations are used to define the discard location for a Discard Unit when sending Fate data to the BloodNet LIS system.

GetDiscardLocationsRequest: there is no field in this request

GetDiscardLocationsResponse:

Name	Definition
DiscardLocations	tns:ArrayOfDiscardLocation

DiscardLocation:

Name	Definition	Constraint
Deprecated	xs:boolean	
	A flag indicating that the record has been deprecated and is not available	
	for use.	
Description	xs:string	X(200)
	The description of the discard location.	
DiscardLocationID	xs:int	
	The unique identifier of DiscardLocation within BloodNet system.	
LastUpdated	xs:datetime	
	The most recent date/time this record was updated.	
Location	xs:string	X(100)
	The friendly name for the discard location.	
SerialNumber	xs long	
	A number indicating an arbitrary version of the record.	

GetDiscardReasons

It returns a list of discard reasons within BloodNet system. These reasons are used to define the discard reason for a Discard Unit when sending Fate information to BloodNet LIS system.

GetDiscardReasonsRequest: no field required in this request

${\bf Get Discard Reasons Response:}$

Name	Definition
DiscardReasons	tns:ArrayOfDiscardReason

DiscardReason type:

Name	Definition	Constraint
Description	xs:string	X(500)
	The description of the reason.	
DiscardReasonID	xs:int	
	The unique identifier of DiscardReason within BloodNet system.	
Reason	xs:string	X(100)
	The friendly name of the reason.	

GetDispenseLocations

It returns a list of dispense locations are defined within BloodNet system. These locations are used to define the dispense location for a Dispense Unit when sending Fate information to BloodNet LIS system.

${\bf Get Dispense Location Request}$

Name	Definition	Constraint
FacilityID	xs:int	Integer above
	The unique identifier of a Facility within BloodNet system.	zero

GetDispenseLocationResponse:

Name	Definition	
DispenseLocations	tns:ArrayOfDispenseLocation	

DispenseLocation:

Name	Definition	Constraint
Deprecated	xs:boolean	
	A flag indicating that the record has been deprecated and is not available	
	for use.	
Description	xs:string	X(200)
	The description of the dispense location.	
DispenseLocationID	xs:int	
	The unique identifier of dispense location within BloodNet system.	
LastUpdated	xs:datetime	
	The most recent date/time this record was updated.	
Location	xs:string	X(100)
	The friendly name for the dispense location.	
SerialNumber	xs long	
	A number indicating an arbitrary version of the record.	

GetDistributionSites

Returns a list of supplier distribution sites used within BloodNet.

GetDistributionSitesRequest: no field requires in this request

${\bf Get Distribution Sites Response:}$

Name	Definition
DistributionSites	tns:ArrayOfDistributionSite

DistributionSite:

Name	Definition	Constraint
Deprecated	xs:boolean	
	A flag indicating that the record has been deprecated and is not	
	available for use.	
DistributionSiteID	xs:int	Mandatory
	The unique identifier of DistributionSite within BloodNet system.	
Fax	xs:string	X(10)
	Fax number of the distribution site.	
LastUpdated	xs:datetime	
	The most recent date/time this record was updated.	
LocalityName	xs:string	X(50)
	The name of the locality/suburb of the address.	
Name	xs:string	X(50)
	The name of the DistributionSite.	
Postcode	xs:string	N(4)
	Postcode of the distribution site.	
SerialNumber	xs: long	
	A number indicating an arbitrary version of the record.	
State	xs:string	X(30)
	The state or territory code of the distribution site.	
StreetAddress	xs:string	X(100)
	The physical street address of the distribution site.	
SupplierID	xs:int	Mandatory
	The unique identifier of Supplier within BloodNet system.	
Telephone	xs:string	X(10)
	Telephone number of the distribution site.	

GetFacilities

This returns all Facilities (Hospitals etc.) available within BloodNet. Information about those facilities can be used when accessing other services, for example FacilityID will be used when sending Fate messages back to the BloodNet Laboratory Interface System or providing real time inventory levels.

GetFacilitiesRequest: no field required in this request.

GetFacilitiesResponse: An array of Facility type

Name	Definition
Facilities	tns:ArrayOfFacility
	Returns an array of facilities managed by laboratory, e.g. Facilities are managed by Pathwest.

Facility:

Name	Definition	Constraint
Deprecated	xs:boolean	
	A flag indicating that the record has been deprecated and is not available	
	for use.	
FacilityID	xs:int	Mandatory
	Unique identifier within the BloodNet system for the Facility.	
Fax	xs:string	X(10)
	Fax number of the facility.	
HealthProviderCode	xs:string	X(50)
	The Australia Health Provider Code for a facility (Hospital).	
LastUpdated	xs:datetime	
	The most recent date/time this record was updated.	
LocalityName	xs:string	X(50)
	Suburb name where facility located.	
Name	xs:string	X(50)
	Name of the facility.	
SerialNumber	xs:long	
	A number indicating an arbitrary version of the record.	
State	xs:string	X (3). E.g.
	State or Territory Code.	QLD,ACT
Telephone	xs:string	X(10)
	Telephone number of the facility.	

GetFacilityRoutineComponents

It returns a list of routine fresh components for a specified BloodNet Facility, available from a specified Supplier.

GetFacilityRoutineComponentsRequest:

Name	Definition	Constraint
FacilityID	xs:int	Mandatory
	The unique identifier of DistributionSite within BloodNet system, this	
	is mandatory field and you need specify it in order to get the routine	
	products of this Facility.	
SupplierID	xs:int	Mandatory
	The BloodNet Supplier ID for the supplier that provides this unit. This	
	value can be obtained from GetSuppliers service operation.	

${\bf GetFacility Routine Components Response:}$

Name	Definition
RoutineComponents	tns:ArrayOfRoutineComponent

RoutineComponent type:

Name	Definition	Constraint
ABOGroupPhenotype	tns: ABOGroupPhenotype	See the
	It is the ABO blood group.	<u>ABOGroupPhenotype</u>
		enumeration
ComponentID	xs:int	
	The unique identifier of Component Type within BloodNet system.	
Deprecated	xs:boolean	
	A flag indicating that the record has been deprecated and is not	
	available for use.	
LastUpdated	xs:datetime	
	The most recent/ date time this record was updated.	
MaxStock	xs:int	
	The maximum stock level that configured for this Routine	
	Component of this Facility.	
Modifiers	tns:ArrayOfModifier	
	An array of Modifier types associated with current component;	
	please refer to <i>GetAvailableModifiers</i> service operation.	
RhBloodGroupPhenotype	xs:boolean	
	A flag indicating whether current component is RhD positive or	
	negative.	
SerialNumber	xs:long	
	A number indicating an arbitrary version of the record.	

GetFacilityRoutineProducts

It returns a list of routine products for a specified BloodNet Facility, available from a specified Supplier.

GetFacilityRoutineProductsRequest:

Name	Definition	Constraint
FacilityID	The unique identifier of DistributionSite within the BloodNet system, this is mandatory field and you need specify it in order to get the routine products of this Facility.	Mandatory
SupplierID	The BloodNet Supplier ID for the supplier that provides this unit. This value can be obtained from GetSuppliers service operation.	Mandatory

${\bf GetFacilityRoutineProductsResponse:}$

Name	Definition
RoutineProducts	tns:ArrayOfRoutineProduct

RoutineProduct:

Name	Definition	Constraint
Deprecated	xs:boolean	
	A flag indicating that the record has been deprecated and is not	
	available for use.	
LastUpdated	xs:datetime	
	The most recent date/time this record was updated.	
MaxStock	xs:int	
	The maximum stock level that configured for this Routine Product of	
	this Facility.	
ProductID	xs:int	
	The unique identifier of the Product within BloodNet system.	
SerialNumber	xs:long	
	A number indicating an arbitrary version of the record.	

GetManagedFacilities

This returns a list of Facilities which are managed by the Laboratory. Information about those facilities can be used when accessing other services, for example FacilityID will be used when sending Fate messages back to Laboratory Interface System or providing real time inventory levels.

GetManagedFacilitiesRequest: no field in this request

GetManagedFacilitiesResponse: An array of Facility types

Name	Definition
Facilities	tns:ArrayOfFacility
	Returns an array of facilities managed by laboratory, e.g. Facilities managed by Pathwest.
	Please refer to GetFacilities service operation for Facility details.

GetManufacturers

This returns an array of available Manufacturers within BloodNet.

GetManufacturersRequest: no field required in this request.

GetManufacturersResponse:

Name	Definition
Manufacturers	tns:ArrayOf Manufacturers
	An array of Manufacturers types.

Manufacturer type:

Name	Definition	Constraint
Deprecated	xs:boolean	Mandatory
	A flag indicating that the record has been deprecated and is not	
	available for use.	
LastUpdated	xs:datetime	Mandatory
	The recent date time this record was updated.	
ManufacturerID	xs:int	Mandatory
	Unique identifier within the BloodNet system for the Manufacturer.	
ManufacturerName	xs:string	Mandatory
	The name of the manufacturer.	
SerialNumber	xs:long	Mandatory
	A number indicating an arbitrary version of the record.	

GetProductTypes

This returns an array of available Product Types being used within BloodNet.

GetProductTypesRequest: there is no field required in this request.

GetProductTypesResponse:

Name	Definition
ProductTypes	tns:ArrayOfProductType

ProductType type

Name	Definition	Constraint
Deprecated	xs:boolean	
	A flag indicating that the record has been deprecated	
	and is not available for use.	
LastUpdated	xs:datetime	
	The most recent date/time this record was updated.	
Name	xs:string	X(50)
	The name of the product type.	
ProductTypeID	xs:int	
	Unique identifier within the BloodNet system for the	
	Product type.	
SerialNumber	xs:long	
	A number indicating an arbitrary version of the	
	record.	

GetSentToLocations

It returns a list of sent to locations that are defined within BloodNet system. These locations are used to define the sent to location for a SentTo Unit when sending Fate information to BloodNet LIS system.

${\bf Get Sent To Location Request}$

Name	Definition	Constraint
FacilityID	xs:int	Integer above
	The unique identifier of a Facility within BloodNet system.	zero

${\bf Get Sent To Location Response:}$

Name	Definition	
SentToLocations	tns:ArrayOfSentToLocation	

SentToLocation:

Name	Definition	Constraint
Deprecated	xs:boolean	
	A flag indicating that the record has been deprecated and is not available	
	for use.	
Description	xs:string	X(200)
	The description of the sent to location.	
SentToLocationID	xs:int	
	The unique identifier of sent to Location within BloodNet system.	
LastUpdated	xs:datetime	
	The most recent date/time of the item was updated.	
Location	xs:string	X(100)
	The friendly name for the discard location.	
SerialNumber	xs long	
	A number indicating an arbitrary version of the record.	

GetSuppliers

This returns all suppliers who are defined within BloodNet.

GetSuppliersRequest: No field in this request.

${\bf Get Suppliers Response:}$

Name	Definition
Suppliers	tns:ArrayOfSupplier

Supplier:

Name	Definition Constraint	
Deprecated	xs:boolean	
	A flag indicating that the record has been deprecated and is not available	
	for use.	
LastUpdated	xs:datetime	
	The most recent date/time this record was updated.	
Name	xs:string	X(200)
	The name of this supplier.	
SerialNumber	er xs:long	
	A number indicating an arbitrary version of the record.	
SupplierID	xs:int Mandat	
	Unique identifier within the BloodNet system for the Supplier.	
SuppliesComponents xs xs:boolean Mai		Mandatory
	Indicates whether this supplier supplies components or not.	
SuppliesProducts xs:boolean		Mandatory
	Indicates whether this supplier supplies products.	

Get Supplier Components

It returns a list of fresh components available from a specified Supplier.

${\bf Get Supplier Components Request:}$

Name	Definition	Constraint
SupplierID	xs:int	Mandatory
	The BloodNet Supplier ID for the supplier that provides this unit. This	
	value can be obtained from GetSuppliers service operation.	

GetSupplierComponentsResponse:

Name	Definition	
SupplierComponents	tns:ArrayOfSupplierComponent	

SupplierComponent:

Name	lame Definition	
SupplierComponentID	xs:int The unique identifier of Supplier Component within BloodNet	
	system.	
ComponentTypeID	xs:int	Mandatory
	The component ID used within BloodNet system.	
ComponentName	xs:string	X(150)
	The name of the component as registered within BloodNet	
	system.	
Deprecated	xs:boolean	
	A flag indicating that the record has been deprecated and is not available for use.	
LastUpdated	xs:datetime	
Lastopuated	The most recent date/time this record was updated.	
SerialNumber	xs: long	
SerialNumber	A number indicating an arbitrary version of the record.	
SuppliersComponentIdentifier	xs:string	X(50)
Suppliers componentia critiner	The component identifier that supplier uses.	N(30)
SuppliersMnemonic	xs:string	X(100)
Cappine sum em	The name of the component shown on the issue note from	7.(200)
	supplier.	
UsesABOGroup	xs:boolean	
·	A flag indicating whether this component carries an ABO Blood	
	Group Phenotype finding or not.	
UsesRhGroup	xs:boolean	
-	A flag indicates whether this component carries an Rh Blood	
	Group Phenotype finding in the form of RhD positive or	
	negative.	

GetSupplierProducts

It returns a list of products available from a specified Supplier.

${\bf Get Supplier Products Request:}$

Name	Definition	Constraint
SupplierID	xs:int	Mandatory
	The BloodNet Supplier ID for the supplier that provides this unit. This	
	value can be obtained from GetSuppliers service operation.	

${\bf Get Supplier Products Response:}$

Name	Definition	
SupplierProducts	tns:ArrayOfSupplierProduct	

SupplierProduct:

Name	Definition	Constraint
BarcodeType	tns:BarcodeType	
	Please refer to GetBarcodeTypes service operation.	
Deprecated	xs:boolean	
	A flag indicating that the record has been deprecated and is not	
	available for use.	
LastUpdated	xs:datetime	
	The recent date time this record was updated.	
ProductID	xs:int	
	The unique identifier of the Product within BloodNet system.	
ProductName	xs:string	X(50)
	The name of the product as registered within BloodNet.	
ProductType	tns:ProductType	
	Please refer to GetProductTypes service operation.	
SerialNumber	xs: long	
	A number indicating an arbitrary version of the record	
SupplierProductIdentifier	xs:string	X(50)
	The product identifier the supplier uses.	
SupplierProductID	xs:int	
	The unique Supplier Product Id specified by BloodNet	
	This can be obtained from <i>GetSupplierProducts</i> service operation	
	within utility services.	
SuppliersMnemonic	xs:string	X(100)
	The name of the product shown on the issue note from supplier.	
GTIN	xs:int	
	The Global Trade Identification Number for the product.	

GetTransferReasons

This service returns the list of transfer reasons defined within BloodNet. These transfer reasons are used to define the transfer reason for a Transfer Unit when sending Fate information to the BloodNet LIS system.

GetTransferReasonsRequest: no field requires in this request

${\bf GetTransferReasonsResponse:}$

Name	Definition	
TransferReasons	tns:ArrayOfTransferReason	

TransferReason:

Name	Definition Constraint	
Definition	xs:string	X(500)
	The description of this transfer reason.	
Deprecated	xs:boolean	
	A flag indicating that the record has been deprecated and is not	
	available for use.	
LastUpdated	xs:datetime	
	The most recent/date time this record was updated.	
Reason	xs:string X(100)	
	The friendly name for the transfer reason.	
SerialNumber	rialNumber xs: long	
	A number indicating an arbitrary version of the record.	
TransferReasonID	sonID xs:int	
	The unique identifier of the transfer reason within BloodNet System.	

GetTransfusionLocations

It returns a list of transfuse locations defined within BloodNet to indicate where the transfusion happened. These transfusion locations are used to define the transfusion location for a Transfuse Unit when sending Fate information to BloodNet LIS system.

GetTransfusionLocationsRequest: no field required in this request

${\bf GetTransfusionLocationsResponse:}$

Name	Definition	
TransfusionLocation	tns:ArrayOfTransfusionLocation	

TransfusionLocation

Name	Definition Constraint	
Definition	xs:string	X(500)
	The description for the transfusion location.	
Deprecated	xs:boolean	
	A flag indicating that the record has been deprecated and is not	
	available for use.	
LastUpdated	xs:datetime	
	The most recent date/time this record was updated.	
Location	xs:string X(100)	
	The friendly name for the transfusion location.	
SerialNumber	xs: long	
	A number indicating an arbitrary version of the record.	
TransfusionLocationID xs:int		
	The unique identifier of the transfusion location within BloodNet	
	System.	

4 Enumerations

4.1 ABOGroupPhenotype

Code	Description	Definition
1	0	The O Blood Group.
2	Α	The A Blood Group.
3	В	The B Blood Group.
4	AB	The AB Blood Group.

4.2 AcknowledgementAction

Code	Description	Definition
0	Accept	The unit is now in the LISs inventory.
1	Reject	The unit is not in the LISs inventory.
2	Not Applicable	The LIS does not support the concept of Accepting or Rejecting a unit, or the action taken in receipting does not reflect the concept of Acceptance or Rejection of a unit.

4.3 AcknowledgementActionReason

Code	Description	Definition
0	Unknown Item	Some information presented in the Issue Note Line failed
		to match a known Component or Product in the LIS.
1	Unsupported Item	The item presented was known but understood not to
		work correctly or not configured in the LIS for some other
		reason.
2	Unit Defected	The defected unit had a defect type that resulted in a
		certain action. Unit Defected can be used for an
		Acceptance reason or a Rejection reason.
3	Already In Inventory	The unit was entered into the LISs inventory already via a
		manual process or due to acknowledgement being set by
		the user.
4	Failed System Checks	Any checks applied automatically by the LIS resulted in
		the unit being rejected.
5	Failed User Checks	Any check performed by the user resulted in the unit
		being rejected.
6	Accepted	Default accepted reason. This should be used if no other
		match can be found.
7	Rejected	Default rejected reason. This should be used if no other
		match can be found.
8	Other	To support the Not Applicable action.

4.4 ConvertType

Code	Description	Definition
0	Irradiate	The process of converting Red Cells to Irradiated Red
		Cells.
1	FFP to ELP	The process of converting a unit of Fresh Frozen Plasma
		(FFP)to Extended Life Plasma (ELP).

4.5 RhBloodGroupPhenotype

Code	Description	Definition
1	RhD Positive	RhD antigen is present on red cells.
0	RhD Negative	RhD antigen is not present on red cells.

4.6 SexCode

See AS4590-2006.

Code	Description	Definition
1	Male	
2	Female	
3	IntersexOrIndeterminate	Intersex or Indeterminate. See AS4590-2006 for more information.
0	Unknown	Not stated/Inadequately described

4.7 UnitFate

Code	Description	Definition
0	NotFinal	Any unit status that cannot be categorised as one of the
		following statuses.
1	Transfuse	Product is known to have been transfused to the patient
		that was allocated at crossmatch.
2	Discard	Any unit that is Discarded, Assumed Discarded, Confirmed
		Discarded, or equivalent should use this value.
3	Transferred	Product has been moved to another BloodNet or NYB
		BloodNet site and should now appear in their inventory.
4	Crossmatch	Product has been allocated (either serologically or by direct
		electronic issue) to a specific patient.
5	Dispense	Crossmatched product has been sent to a ward or particular
		area for use by the patient that was allocated the product at
		crossmatch.
6	AssumedTransfused	Product has been sent for use and has not been returned
		after a set time frame, so is assumed to be transfused by the
		patient that was allocated at crossmatch.
7	Reserve	Product has been 'put aside' for a specific patient, but not
		yet allocated by crossmatch or direct issue. The product
		should not be counted in available inventory.
8	SentTo	Product has been sent to another location (usually within
		the hospital, e.g. emergency O Negative units in theatre
		fridge) but HAS NOT been allocated to a specific patient.
		(This could potentially be used instead of transfer for
		helicopter retrieval service or inter hospital movement for
		NYB sites).
9	Convert	FFP unit that has been thawed and converted to ELP or Red
		cell unit that has been irradiated.
10	Return to Stock	The above fate types will need to be reversible to allow a
		unit's previous status to be reset to a preceding status,
		whilst still retaining an audit trail displaying any other prior
		statuses set for a unit.

5 Appendices

5.1 Appendix A: BloodNet Web Site

BloodNet is a web based inventory management system used by pathology laboratories to:

- Order blood and blood products (units) from the Australian Red Cross Blood Service (Blood Service)
- Receipt these units on arrival in the laboratory, providing feedback (using the defect reason field) if required to the National Blood Authority and the Blood Service
- Record the Fate of a unit
- Provide advice on Inventory levels to inform the management of the national inventory.

BloodNet is interfaced to the Blood Service eProgesa system (known by the Blood Service as the *National Blood Management System* or *NBMS*) and receives electronic information on the contents of deliveries including donor numbers, lot numbers, product codes, expiry dates and some phenotype information. This data also needs to be entered into laboratory information systems. Historically this has been done manually using a combination of bar code scanning and key strokes.

The NBA is currently planning to provide a BloodNet interface to all other suppliers under the National Blood Arrangements. This work is now in train, with expected completion by the end of 2017. Following this work, feeds of data from these suppliers and inventory holdings of these products will flow through the BloodNet-LIS Interface Web Service APIs.

A range of functionalities were built to support LIS in the BloodNet Web Site that are only available for a Facility that has LIS configured, those functions include:

- 1. BloodNet LIS Administration Home
 - User can view all facilities are administered.
 - User can view action logs for each of the key service operations was called.
 - User can view error logs for each of the Key service operations was called.
- 2. Receipting module, where user can
 - View a list of Issue Note Line Items yet to be processed for the LIS.
 - View a list of Issue Note Line Items that have been processed for the LIS.
- 3. BloodNet Inventory Page, it shows current inventory level as provided by the LIS for a Facility
- 4. AHPDashboard is a module of BloodNet, presented as a dashboard that will be located on the wall of the health provider's laboratory. The dashboard will convey key information from BloodNet to laboratory staff relating to their order status, inventory levels, close to expiry units and other critical information such as details of NBSCP¹ activations.

Further information on BloodNet (including User Manuals, Training Materials and Newsletters) is available from the NBA website at www.blood.gov.au/bloodnet

-

¹ National Blood Supply Contingency Plan was developed by the NBA in collaboration with Australian Red Cross Blood Service (ARCBS) and other relevant stakeholders to provide a guide to coordinate an appropriate national response in the event of a domestic health threat or disaster that affects the provision of a safe and adequate blood supply in Australia.

5.2 Appendix B: Supporting Information

5.2.1 Name

The Name is the preferred name of the data element. The BloodNet Laboratory Information System Services will be implemented according to this name with the exception of legacy services where the specification will match the preferred name and the legacy services will match one of the synonyms. This will be a single word.

5.2.2 Definition

A Definition is a statement describing the meaning of the data element.

5.2.3 Source Standard

The Source Standard is a standard that contributes to the definition of the data element or other sources or standards that influence the definition of the data element.

5.2.4 Mandatory

Indicates whether a data element is mandatory or not and under which conditions it is. For example whether there are any pre or co-requisites.

5.2.5 Implementation of Data Types

The implementations of value types used within the BloodNet Laboratory Information System Services are based on .NET 4.0 C# simple types and the string (a string is not a .NET simple type). While all attempts are made to ensure changes in the hardware platform and version of the .NET framework do not change these types it is beyond our control and therefore not documented in detail in this specification.

For reference the following sources are the best spot to start for understanding the specific constraints of each of these types.

http://msdn.microsoft.com/en-us/library/ya5y69ds.aspx msdn - Built-In Types Table (C# Reference)

http://msdn.microsoft.com/en-us/library/bfft1t3c.aspx msdn - Value Types Table (C# Reference)

http://msdn.microsoft.com/en-us/library/1dhd7f2x.aspx msdn - Types Reference Tables (C# Reference)

References and Standards

BloodNet documentation including the user manual and newsletters can be found on the NBA website (www.blood.gov.au/bloodnet/).

The following where referenced throughout the specification:

- NEHTA eProcurement Despatch Advice: http://www.nehta.gov.au/connecting-australia/e-health-procurement
- GS1 XML Standards: http://www.gs1.org/gsmp/kc/ecom/xml/xml bms
- GS1 Despatch Advice: See GS1 XML Standards.
- GS1 XML Built-in Types: http://www.gs1.org/1/productssolutions/ecom/xml/implementation/guide/8 XML Types.htm
- GS1 General Specification, GS1 Application Identifiers (pp. 133-137): http://www.gs1au.org/assets/documents/info/GS1-General-Specifications.pdf
- GS1 DataMatrix for all plasma, recombinant and diagnostic products
- <u>ISBT128 DataMatrix</u> for all fresh blood products (Red Cells, Platelets, Clinical Fresh Frozen Plasma, Cryoprecipitate, Cryo-depleted Plasma and Serum Eye Drops)
- Australian Red Cross Blood Service: <u>The Australian guidelines for the labeling of blood components</u> <u>using ISBT128.</u>
- Independent Hospital Pricing Authority AR-DRG Version 6.x addendum: http://www.ihpa.gov.au/internet/ihpa/publishing.nsf/Content/CA25794400122452CA257B280015F
 f6B/\$File/AR-DRG-v6%20x-addendum.pdf
- Department of Health and Ageing The Review of the AR-DRG Classification System Development Process: http://www.health.gov.au/casemix
- NEHTA Individual Health Identifiers (IHI): http://www.nehta.gov.au/connecting-australia/healthcare-identifiers
- AS 4590-2006: Interchange of Client Information.
- National Blood Authority Barcoding Standards http://www.blood.gov.au/barcoding.
- National Blood Authority Barcode Specifications <u>PDF</u> | <u>Word</u> versions

Wherever possible the NEHTA eProcurement standards or the GS1 standards have been followed however we have found some differences or incompatibilities in the data types use and therefore have used our own data types in order to provide the necessary business functions.

Interpretation of the GS1 Message Related Standards

Some data defined in the NEHTA eProcurement Despatch Advice, the GS1 Despatch Advice, GS1 XML Standards, and the GS1 Application Identifiers may not match the specific requirements for the data within the system, or the data within the system is already not compliant with these standards.

While we have gone to efforts to make sure this data matches there are certain areas where this does not match.

Following are the key changes that have been made to the data types in order to preserve compatibility the data the system uses which may be outside the data definitions in the source standards.

Dates and Date Time

The *GS1 Application Identifiers* do not define DateTime or Time within the standard but the GS1 XML Standards do define it.

BloodNet requires both date and time for some fields (i.e. Expiry Date) which according to all standards only needs to be a date.

Given the data types that will be used for passing date and/or time information to the LIS is based on a .NET DateTime object that does deal with dates and time as a single type and in the above requirements the DateTime data used will always include both a date and a time component.

One other weakness in the standards is clarity on whether times are UTC or local. The GS1 XML Standards indicate that simple types are based upon the W3C XML data types which support date and time with and without a time zone (ISO 8601). An example is when Receipted Issue Notes despatchDateTime does not provide the time zone that it was dispatched from and further information available from the Receipted Issue Note does not indicate the location is was dispatched from, or whether the location is currently operating under daylight savings time.

The result of this is that these times provided by suppliers are not adjusted to UTC but presented as they are presented to BloodNet.

5.2.6 Technical references for connecting to WCF

Sample links below:

- http://social.msdn.microsoft.com/Forums/en/wcf/thread/53db9228-a497-4f33-b40c-1a42cf1cd571
 Consuming WCF Service methods in Java apps
- http://romenlaw.blogspot.com/2008/07/consuming-wcf-web-service-using-java.html
- http://hoonzis.blogspot.com.au/2011/07/consuming-wcf-services-with-java-client.html
- http://www.kevingao.net/wcf-java-interop/java-client-and-wcf-server.html
- http://docs.oracle.com/cd/E17802_01/webservices/webservices/reference/tutorials/wsit/doc/DataBinding5.html
- http://msdn.microsoft.com/en-us/library/cc197940%28v=vs.95%29.aspx
- http://msdn.microsoft.com/library/ee958158.aspx
- http://www.codeproject.com/KB/aspnet/wcfinjavascript.aspx
- http://cgeers.wordpress.com/2009/08/20/using-wcf-services-with-php-5/

5.2.7 Example Product Packaging and Codes



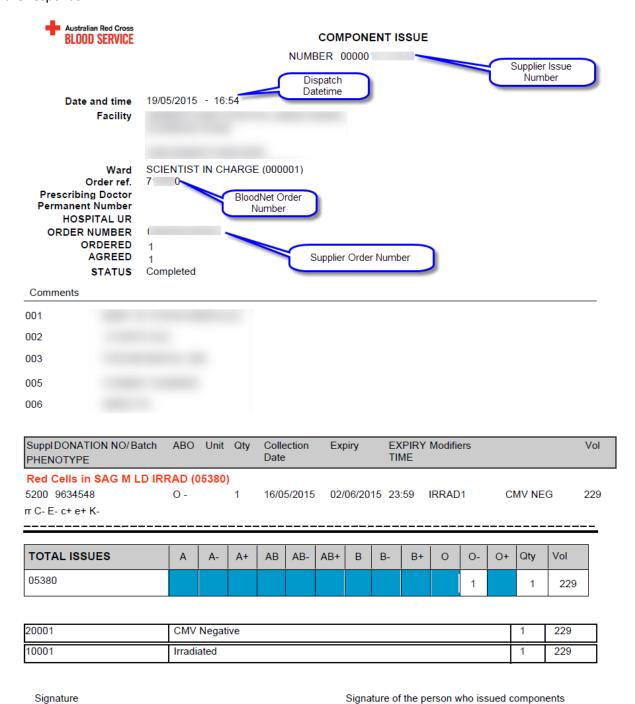
5.2.8 Definitions, acronyms and abbreviations

Acronym / abbreviation	Definition
API	Application Programming Interface
Blood Service	Australian Red Cross Blood Service
BURG	BloodNet User Reference Group.
Component Modifier	A descriptive tag applied to a component by the Blood Service or another party that allows sub-classification of a Component
DTO	Data Transfer Objects
ELP	Extended Life Plasma
eProgesa	The Blood Service National Blood Management System (NBMS)
Facility or Laboratory	Any source location that places orders with the Blood Service (private and public sector)
Facility Web Site	The BloodNet website. Used by Laboratory Users for Ordering, Receipting, and Fate.
FFP	Fresh Frozen Plasma
HPI-I	Health Provider Identifier – Individual
IU	International Units
JBC	Jurisdictional Blood Committee
LIS	Laboratory Information System
NBA	National Blood Authority
NBSCP	National Blood Supply Contingency Plan
NYB	Not Yet BloodNet
OCS	Offline Capable Services
SOAP	Simple Object Access Protocol
Unit	An individual item of comprising of a Blood Component (for example Red Cells) or a manufactured Blood Product (for example IVIg).

Acronym / abbreviation	Definition
WCF	Windows Communication Foundation
Web service / Web Service	A listening service that receives and processes API calls
WIF	Windows Identity Foundation. A library for token and claim based authentication.
WSDL	Web Service Definition Language

5.3 Issue Note examples

Following are some example Issue Notes from suppliers marked to indicate how the data is presented in the response.



Signature of the person who issued components

Version 3.3